


NE		STORM MANHOLE
NE		CATCH BASIN
	0	CLEANOUT/ROOF DRAIN
	0	SEWER MANHOLE
	ЪС.	FIRE HYDRANT
		WATER METER
ND POWER LINE	$\otimes$	WATER VALVE
OWER LINE	0	GAS METER
TIONS LINE		GAS VALVE
		ELECTRICAL VAULT/BOX
OUR	X	LIGHT POLE
OUR	-0-	UTILITY POLE
JSH	$\longrightarrow$	UTILITY POLE ANCHOR
	ᅭ	SIGN
1G	$\square$	MAILBOX
/E		CONIFEROUS TREE
	<pre></pre>	DECIDUOUS TREE
4		
	(+)	SEPTIC TANK




# Mayer/Reed

Mayer/Reed, Inc. 319 SW Washington St. Suite 820 Portland, Oregon 97204 503.223.5953 www.mayerreed.com



9600 SW NIMBUS AVE., SUITE 100; BEAVERTON, OR 97008



Revisions

Submittal / Date

Land Use Permit

03.28.2024

Project FROG POND NEIGHBORHOOD PARK

# **Sheet Title**

EXISTING CONDITIONS PLAN

Sheet No.

City of Wilsonville ١. Exhibit B2 DB24-0004



THIS PLAN HAS BEEN PREPARED FOR ILLUSTRATIVE PURPOSES ONLY. SITE BACKGROUND INFORMATION AND FEATURES HAVE BEEN GENERATED FROM A COMBINATION OF PUBLIC GIS DATA SOURCES, AERIAL PHOTOS, TAX ASSESSOR MAPS, PHYSICAL SITE OBSERVATIONS AND A TOPOGRAPHIC MAP PROVIDED BY COMPASS LAND SURVEYORS. PROPOSED SITE FEATURES ARE PRELIMINARY IN NATURE AND SUBJECT TO CHANGE. NO WARRANTY OR GUARANTEE IS EXPRESSED

488, ORECE REAL TIME GNSS NETWORK (ORGN)

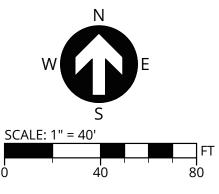
NATE REFERENCE SYSTEM, PORTLAND ZONE, BASED UPON OBSERVATIONS TIED TO THE OREGON REAL TIME GNSS NETWORK, (ORGN)

3. UTILITY INFORMATION SHOWN ON THIS MAP IS BASED UPON OBSERVED FEATURES AND UTILITY LOCATES. NO WARRANTIES ARE MADE REGARDING THE ACCURACY OR COMPLETENESS OF THE UTILITY INFORMATION SHOWN. ADDITIONAL UTILITIES MAY EXIST. INTERESTED PARTIES ARE HEREBY ADVISED THAT UTILITY LOCATIONS SHOULD BE VERIFIED PRIOR TO DESIGN OR CONSTRUCTION OF ANY CRITICAL ITEMS.

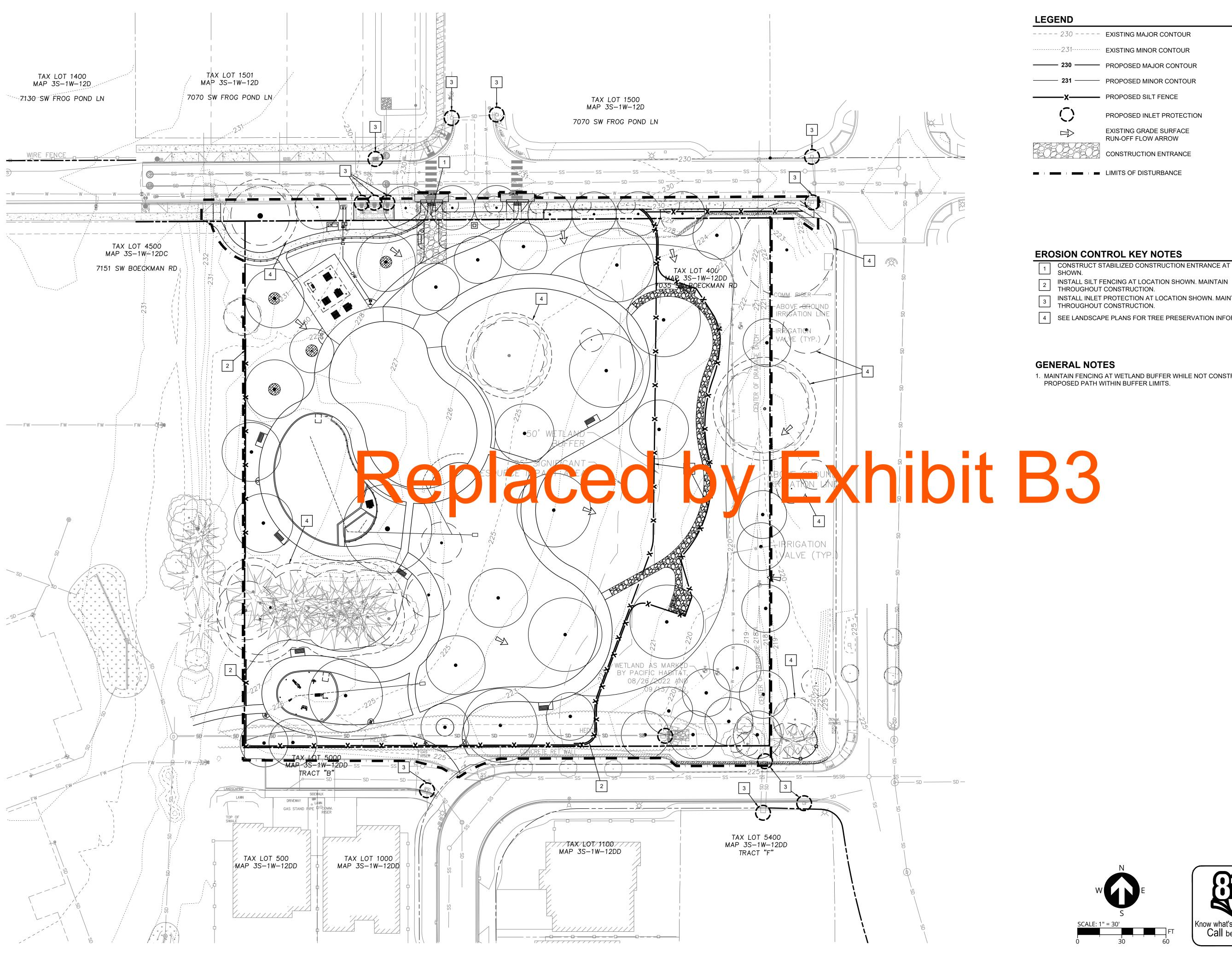
5. TOPOGRAPHIC FEATURES SHOWN ON THIS MAP WERE LOCATED USING STANDARD PRECISION TOPOGRAPHIC MAPPING PROCEDURES. THIRD PARTY USERS OF DATA FROM THIS MAP PROVIDED VIA AUTOCAD DRAWING FILES OR DATA EXCHANGE FILES SHOULD NOT RELY ON ANY AUTOCAD GENERATED INFORMATION WHICH IS BEYOND THE LIMITS OF PRECISION OF THIS MAP. THIRD PARTIES USING DATA FROM THIS MAP IN AN AUTOCAD FORMAT SHOULD VERIFY ANY ELEMENTS REQUIRING PRECISE LOCATIONS PRIOR TO COMMENCEMENT OF ANY CRITICAL DESIGN OR CONSTRUCTION. CONTACT COMPASS LAND SURVEYORS FOR FURTHER INFORMATION. FURTHERMORE, COMPASS LAND SURVEYORS WILL NOT BE RESPONSIBLE NOR HELD LIABLE FOR ANY DESIGN OR CONSTRUCTION RELATED PROBLEMS THAT ARISE OUT OF THIRD PARTY USAGE OF THIS MAP (IN AUTOCAD OR OTHER FORMAT) FOR ANY PURPOSE OTHER THAN SPECIFICALLY

6. PUBLIC UTILITIES NOTIFIED BY OREGON UTILITY NOTIFICATION CENTER TICKET

503-722-6301 503-722-6663 800-778-9140 800-778-9140 503-220-2415 503-255-4634 800-778-9140 888-267-1063







KOM	
hOM	

EXISTING MAJOR CONTOUR EXISTING MINOR CONTOUR PROPOSED MAJOR CONTOUR PROPOSED MINOR CONTOUR PROPOSED SILT FENCE PROPOSED INLET PROTECTION EXISTING GRADE SURFACE RUN-OFF FLOW ARROW



# Mayer/Reed

Mayer/Reed, Inc. 319 SW Washington St. Suite 820 Portland, Oregon 97204 503.223.5953 www.mayerreed.com



9600 SW NIMBUS AVE., SUITE 100; BEAVERTON, OR 97008



Revisions

Submittal / Date

Land Use Permit

03.28.2024

Project FROG POND NEIGHBORHOOD PARK

**Sheet Title** 

**EROSION AND SEDIMENT** CONTROL PLAN

Sheet No.



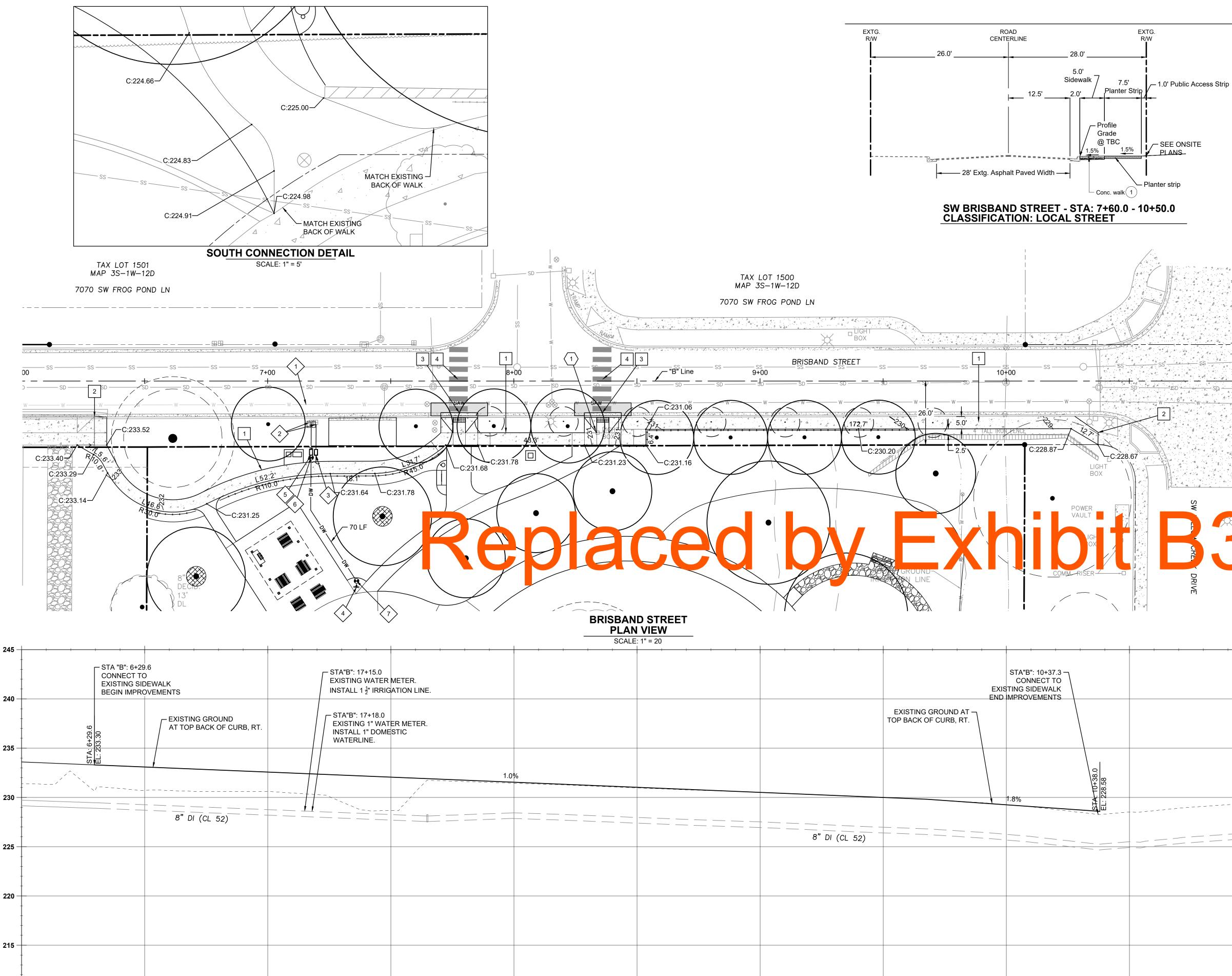
CONSTRUCT STABILIZED CONSTRUCTION ENTRANCE AT LOCATION

- 3 INSTALL INLET PROTECTION AT LOCATION SHOWN. MAINTAIN THROUGHOUT CONSTRUCTION.
- 4 SEE LANDSCAPE PLANS FOR TREE PRESERVATION INFORMATION.

1. MAINTAIN FENCING AT WETLAND BUFFER WHILE NOT CONSTRUCTING PROPOSED PATH WITHIN BUFFER LIMITS.







**210** –

# "B" PROFILE HORIZ. SCALE: 1" = 20

# -----\_\_\_\_\_ **BRISBAND STREET**



# Mayer/Reed

Mayer/Reed, Inc. 319 SW Washington St. Suite 820 Portland, Oregon 97204 503.223.5953 www.mayerreed.com



9600 SW NIMBUS AVE., SUITE 100; BEAVERTON, OR 97008



# **CONSTRUCTION KEY NOTES**

- CONSTRUCT SIDEWALK PER CITY OF WILSONVILLE STD. DWG. RD-1075 ON SHEET 1 C760.
- CONNECT TO EXISTING SIDEWALK. 2

CONSTRUCT PERPENDICULAR SIDEWALK RAMP PER CITY OF WILSONVILLE STD. DWGS. RD-1115 ON SHEET C760 USING REINFORCED CONCRETE RATED FOR VEHICLE TRAFFIC. FOR GRADING DETAILS, SEE SHEET C752. INSTALL DETECTABLE WARNING SURFACE PER CITY OF WILSONVILLE STD. DWG. RD-1125 ON SHEET C761.

INSTALL CONTINENTAL CROSSWALK 4 PAVEMENT MARKING PER CITY OF WILSONVILLE STD. DWG. RD-1280, 140 LF.

# **WATER SYSTEM KEY NOTES**

EXISTING WATER LINE. SHOWN FOR REFERENCE ONLY.

3

EXISTING METER BOX AND LID. SHOWN FOR REFERENCE ONLY.

INSTALL 1" IRRIGATION DOUBLE CHECK VALVE ASSEMBLY PER CITY OF WILSONVILLE STD. DWG WT-3035 AND WT-3037 ON SHEET CXXX.

INSTALL MDF DRINKING FOUNTAIN MODEL 10145SM WITH PET FOUNTIAN PER DETAIL X ON SHEET CXXX WITH SUMP FOR DRAIN PIPE.

INSTALL SINGLE CHECK BACKFLOW ASSEMBLY AT LOCATION SHOWN.

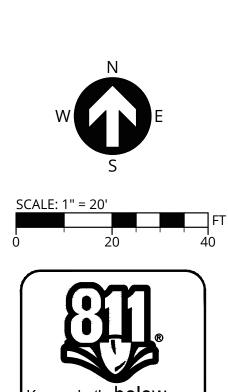
6 INSTALL SHUT OFF VALVE.

 $\langle 7 \rangle$  INSTALL DRAIN VALVE FOR WINTERIZATION.

# **FRANCHISE UTILITIES**

RELOCATE EXISTING LIGHT BOX  $\langle 1 \rangle$ 

- 245 - 240 - 235 - 230 - 225 - 220 - 215 - 210



Know what's **below**. Call before you dig.

Revisions

Submittal / Date

Land Use Permit

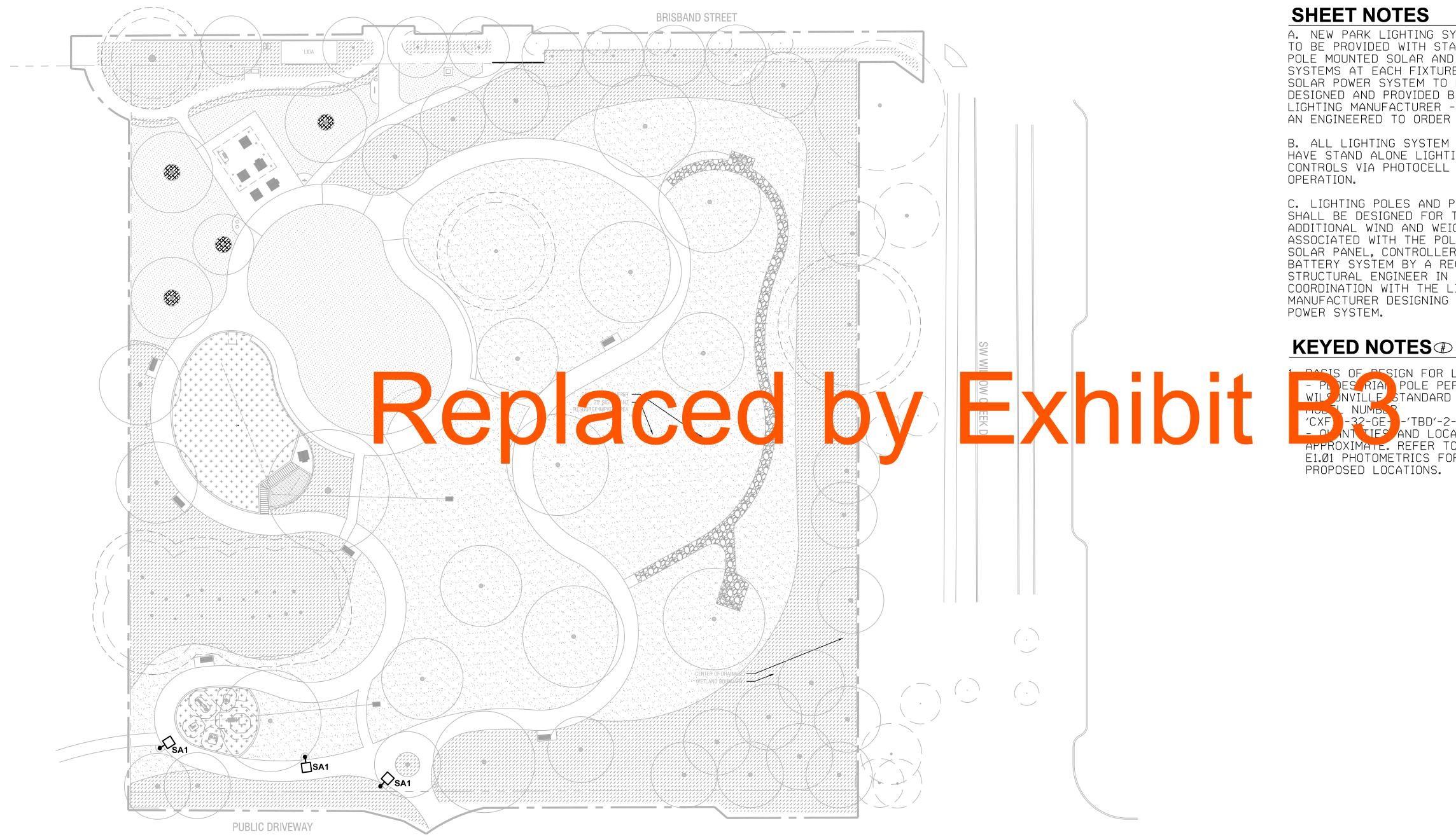
03.28.2024

Project FROG POND NEIGHBORHOOD PARK

# **Sheet Title**

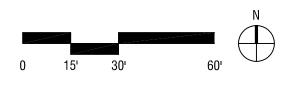
BRISBAND PLAN AND PROFILE





			LUMINAIRE	SCHEDULE		
Ġ	DESCRIPTION	MANUFACTURER	MODEL	CRI / CCT	LUMENS	WATTAGE
SA1	POLE MOUNTED TYPE 2 DIST.	HADCO BY SIGNIFY	CXF14-32-GE-T-'TBD'-2- 73Ø-A-'TBD'-N-SP1-N	90 CRI / 3000K	134/W	35W

SW WEHLER WAY



NOTES
1Ø' MOUNTING HEIGHT



# Mayer/Reed

Mayer/Reed, Inc. 319 SW Washington St. **Suite 820** Portland, Oregon 97204 503.223.5953 www.mayerreed.com

> NOT FOR CONSTRUCTION

**Revisions** 

Submittal / Date

LAND USE PERMIT

04.04.2024

E1.00

**Project** FROG POND NEIGHBORHOOD PARK

Sheet Title

LIGHTING PLAN

Sheet No.

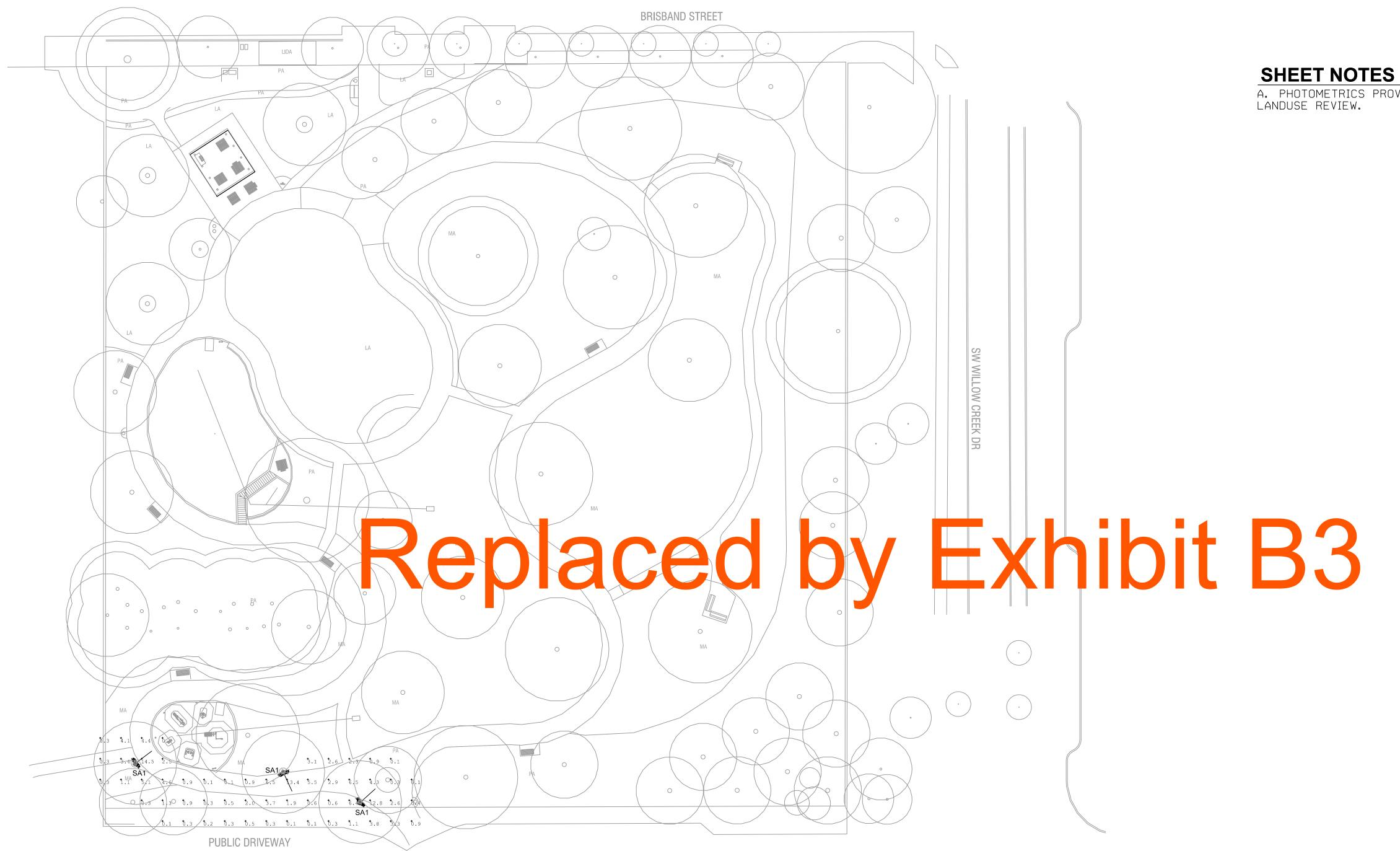


A. NEW PARK LIGHTING SYSTEMS ARE To be provided with stand alone POLE MOUNTED SOLAR AND BATTERY SYSTEMS AT EACH FIXTURE. LIGHTING SOLAR POWER SYSTEM TO BE DESIGNED AND PROVIDED BY THE LIGHTING MANUFACTURER - HADCO, AS AN ENGINEERED TO ORDER SYSTEM.

B. ALL LIGHTING SYSTEM WILL BE HAVE STAND ALONE LIGHTING CONTROLS VIA PHOTOCELL FOR ON/OFF OPERATION.

C. LIGHTING POLES AND POLE BASES SHALL BE DESIGNED FOR THE ADDITIONAL WIND AND WEIGHT LOADING ASSOCIATED WITH THE POLE MOUNTED SOLAR PANEL, CONTROLLER AND BATTERY SYSTEM BY A REGISTER STRUCTURAL ENGINEER IN COORDINATION WITH THE LIGHTING MANUFACTURER DESIGNING THE SOLAR

PASIS OF PESIGN FOR LIGHT POLE - PLOES RIAL POLE PER CITY OF WILCONVILLE STANDARD - 'SA1; CXF) -32-GE--'TBD'-2-730-A-'TBD'-N-SP1-N - PLANT LIES AND LOCATIONS ARE APPROXIMATE. REFER TO SHEET E1.01 PHOTOMETRICS FOR SA1 PROPOSED LOCATIONS.



Calculation Sur	nmary							
Label	CalcTyp	e	Units	Avg	Max	Min	Avg/Min	Max/Min
CalcPts_1	Illuminar	ice	Fc	2.45	14.5	0.1	24.50	145.00
Luminaire Sche	dule							
Symbol	Qty	Tag		Lun	ninaire	Luminaire	LLF	Total
				Lun	iens	Watts		Watts
	3	SA1		471	5	35.2	1.000	105.6

SW WEHLER WAY



A. PHOTOMETRICS PROVIDED FOR Landuse review.



# Mayer/Reed

Mayer/Reed, Inc. 319 SW Washington St. **Suite 820** Portland, Oregon 97204 503.223.5953 www.mayerreed.com

> NOT FOR CONSTRUCTION

**Revisions** 

Submittal / Date

LAND USE PERMIT

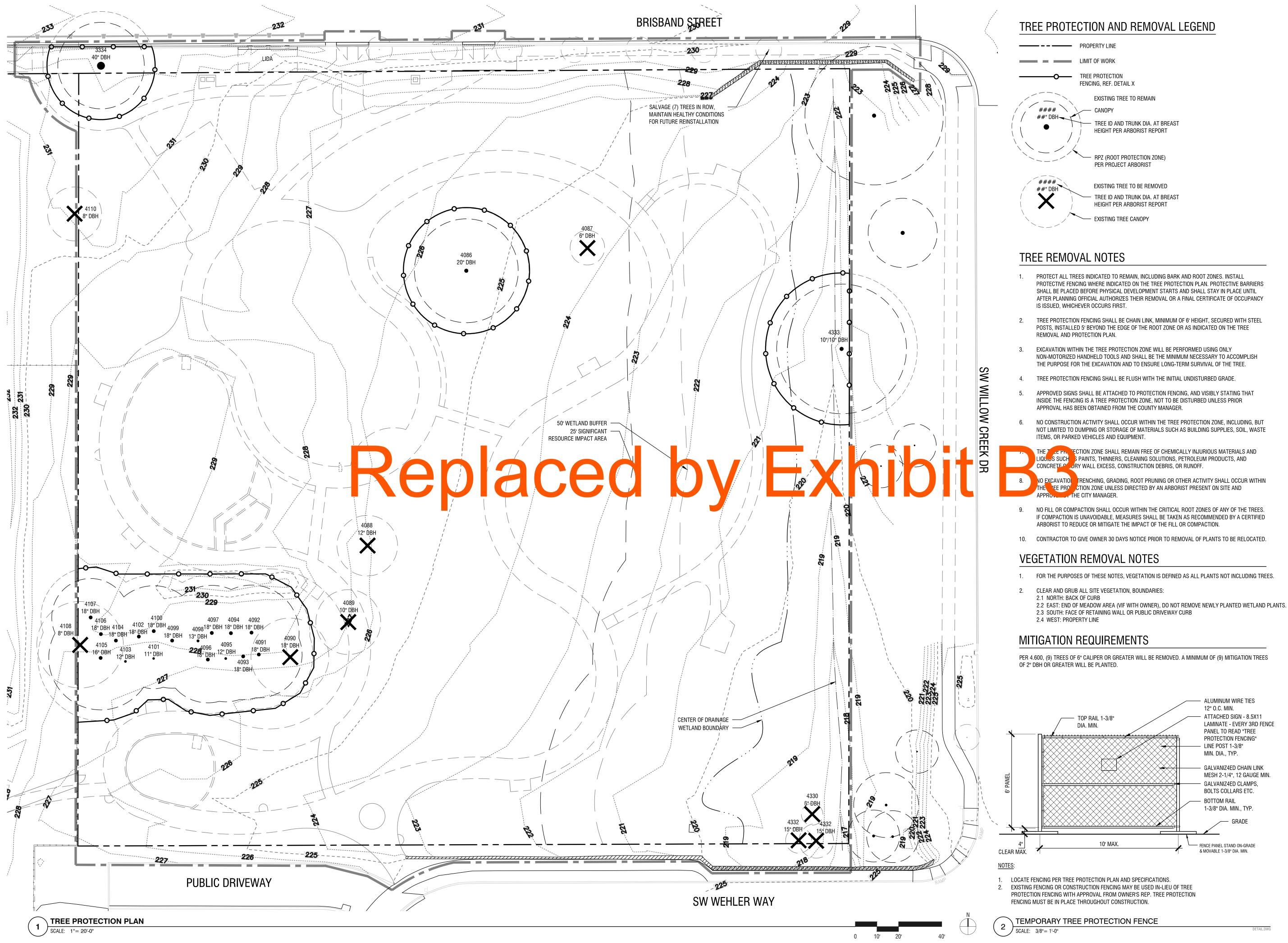
04.04.2024

**Project** FROG POND NEIGHBORHOOD PARK

# Sheet Title

LIGHTING PHOTOMETRIC PLAN

E1.01





# Mayer/Reed

Mayer/Reed, Inc. 319 SW Washington St. Suite 820 Portland, Oregon 97204 503.223.5953 www.mayerreed.com

# NOT FOR CONSTRUCTION

Revisions

Submittal / Date LAND USE PERMIT

03.28.2024

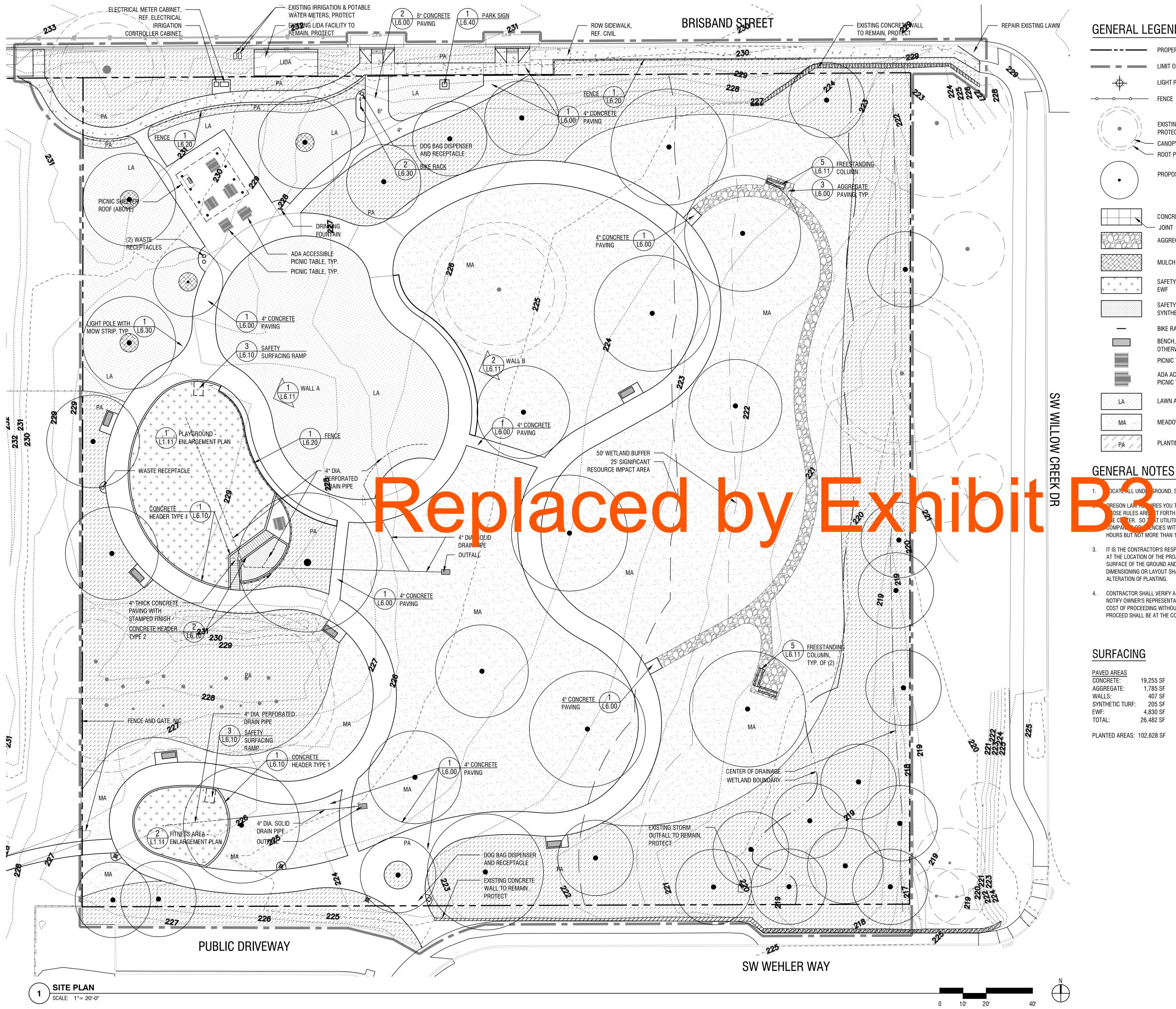
L0.02

Project

FROG POND NEIGHBORHOOD PARK

# **Sheet Title**

TREE PROTECTION AND REMOVAL PLAN



RAL LE	GEND		
	PROPERTY LINE		
	LIMIT OF WORK		
<del>))-</del>	LIGHT POLE, REF. ELEC.		
	FENCE		
	EXISTING TREE TO REMAIN, PROTECT		
	- CANOPY		
	- ROOT PROTECTION ZONE		
	PROPOSED TREE		
	Concrete Paving — Joint		
	AGGREGATE PAVING		
	MULCH		
+ + + + + +	SAFETY SURFACING, EWF		
	SAFETY SURFACING, SYNTHETIC TURF		
<b></b>	BIKE RACK		
	BENCH, TYPE 1 UNLESS OTHERWISE NOTED		
	PICNIC TABLE		
	ADA ACCESSIBLE PICNIC TABLE		
A	LAWN AREA		
ЛА	MEADOW AREA		
PA /	PLANTING AREA		



ROUND, SURFACE AND OVERHEAD UTILITIES PRIOR TO ANY WORK

FORTH IN OAR 952-001-0090. YOU MAY OBTAIN COPIES OF THE RULES BY CALLING ACCURATELY LOCATED, EXCAVATORS MUST NOTIFY ALL PERTINENT NCIES WITH UNDERGROUND UTILITIES IN THE PROJECT AREA AT LEAST 48 BUSINESS-DAY HOURS BUT NOT MORE THAN 10 BUSINESS DAYS PRIOR TO COMMENCING AN EXCAVATION

3. IT IS THE CONTRACTOR'S RESPONSIBILITY TO ASCERTAIN ALL FACTS CONCERNING CONDITIONS TO BE FOUND AT THE LOCATION OF THE PROJECT INCLUDING PHYSICAL CHARACTERISTICS ABOVE AND BELOW THE SURFACE OF THE GROUND AND TO FULLY EXAMINE THE PLANS AND SPECIFICATIONS. ANY DISCREPANCIES IN DIMENSIONING OR LAYOUT SHALL BE BROUGHT TO THE ATTENTION OF THE AGENCY PRIOR TO THE ALTERATION OF PLANTING.

4. CONTRACTOR SHALL VERIFY ALL DIMENSIONS AND CONDITIONS PRIOR TO EACH PHASE OF CONSTRUCTION, NOTIFY OWNER'S REPRESENTATIVE PRIOR TO PROCEEDING WITH WORK. WHERE CONFLICT IS IDENTIFIED, COST OF PROCEEDING WITHOUT OWNER'S REPRESENTATIVE WRITTEN CLARIFICATION AND AUTHORIZATION TO PROCEED SHALL BE AT THE CONTRACTOR'S EXPENSE.

19,255 SF
1,785 SF
407 SF
205 SF
4,830 SF
26,482 SF



# Mayer/Reed

Mayer/Reed, Inc. 319 SW Washington St. Suite 820 Portland, Oregon 97204 503.223.5953 www.mayerreed.com

# NOT FOR CONSTRUCTION

Revisions

Submittal / Date LAND USE PERMIT

03.28.2024

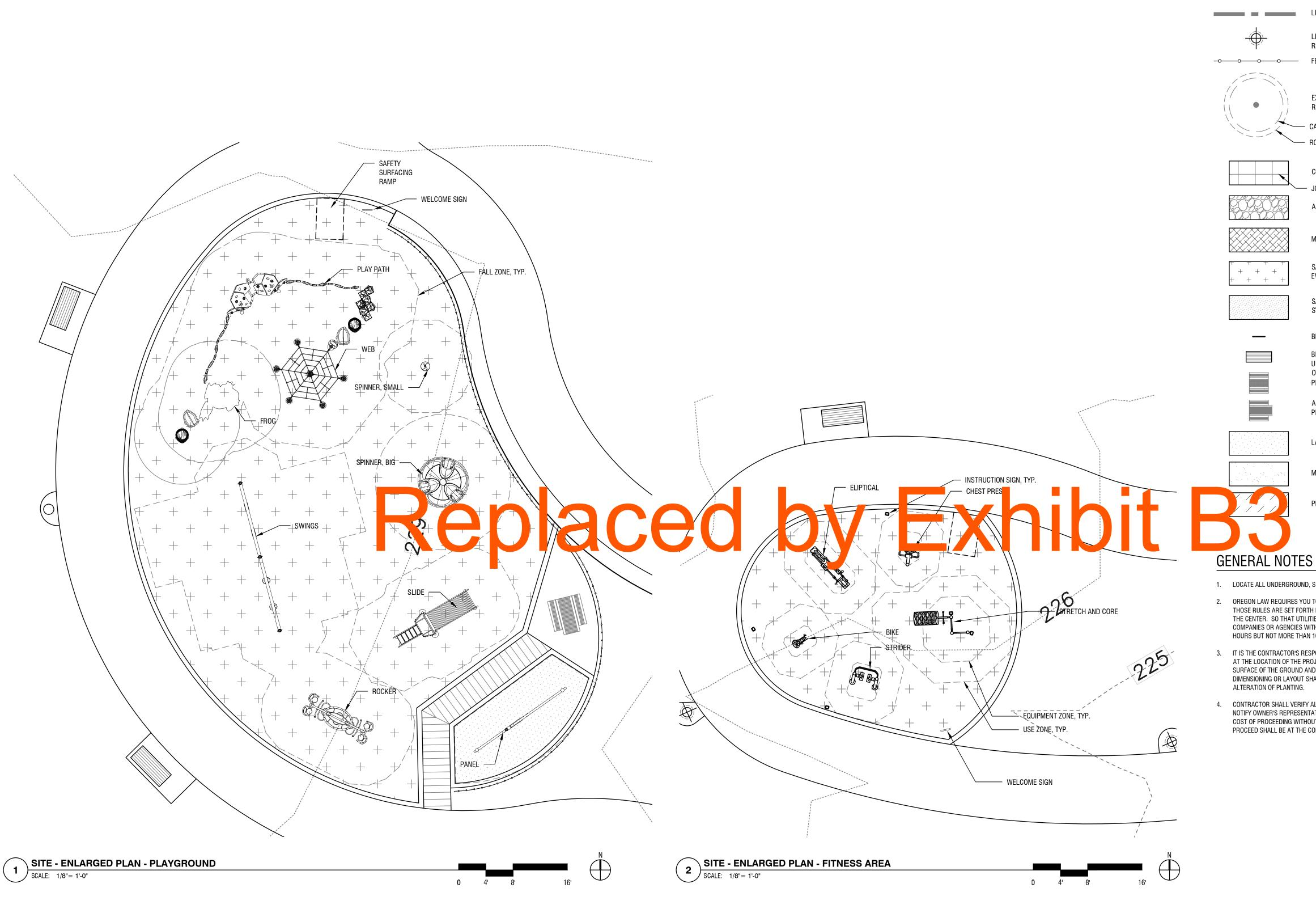
L1.01

Project

FROG POND NEIGHBORHOOD PARK

**Sheet Title** 

SITE PLAN



# GENERAL LEGEND

PROPERTY LINE LIMIT OF WORK 

> LIGHT POLE, REF. ELEC. FENCE

EXISTING TREE TO REMAIN, PROTECT CANOPY

ROOT PROTECTION ZONE

CONCRETE PAVING JOINT

AGGREGATE PAVING

MULCH

SAFETY SURFACING, EWF

SAFETY SURFACING, SYNTHETIC TURF

**BIKE RACK** BENCH, TYPE 1 UNLESS

OTHERWISE NOTED PICNIC TABLE

ADA ACCESSIBLE PICNIC TABLE

LAWN AREA

MEADOW AREA

PLANTING AREA

1. LOCATE ALL UNDERGROUND, SURFACE AND OVERHEAD UTILITIES PRIOR TO ANY WORK.

2. OREGON LAW REQUIRES YOU TO FOLLOW RULES ADOPTED BY THE OREGON UTILITY NOTIFICATION CENTER. THOSE RULES ARE SET FORTH IN OAR 952-001-0090. YOU MAY OBTAIN COPIES OF THE RULES BY CALLING THE CENTER. SO THAT UTILITIES MAY BE ACCURATELY LOCATED, EXCAVATORS MUST NOTIFY ALL PERTINENT COMPANIES OR AGENCIES WITH UNDERGROUND UTILITIES IN THE PROJECT AREA AT LEAST 48 BUSINESS-DAY HOURS BUT NOT MORE THAN 10 BUSINESS DAYS PRIOR TO COMMENCING AN EXCAVATION.

3. IT IS THE CONTRACTOR'S RESPONSIBILITY TO ASCERTAIN ALL FACTS CONCERNING CONDITIONS TO BE FOUND AT THE LOCATION OF THE PROJECT INCLUDING PHYSICAL CHARACTERISTICS ABOVE AND BELOW THE SURFACE OF THE GROUND AND TO FULLY EXAMINE THE PLANS AND SPECIFICATIONS. ANY DISCREPANCIES IN DIMENSIONING OR LAYOUT SHALL BE BROUGHT TO THE ATTENTION OF THE AGENCY PRIOR TO THE ALTERATION OF PLANTING.

4. CONTRACTOR SHALL VERIFY ALL DIMENSIONS AND CONDITIONS PRIOR TO EACH PHASE OF CONSTRUCTION, NOTIFY OWNER'S REPRESENTATIVE PRIOR TO PROCEEDING WITH WORK. WHERE CONFLICT IS IDENTIFIED, COST OF PROCEEDING WITHOUT OWNER'S REPRESENTATIVE WRITTEN CLARIFICATION AND AUTHORIZATION TO PROCEED SHALL BE AT THE CONTRACTOR'S EXPENSE.



# Mayer/Reed

Mayer/Reed, Inc. 319 SW Washington St. Suite 820 Portland, Oregon 97204 503.223.5953 www.mayerreed.com

# NOT FOR CONSTRUCTION

Revisions

Submittal / Date LAND USE PERMIT

03.28.2024

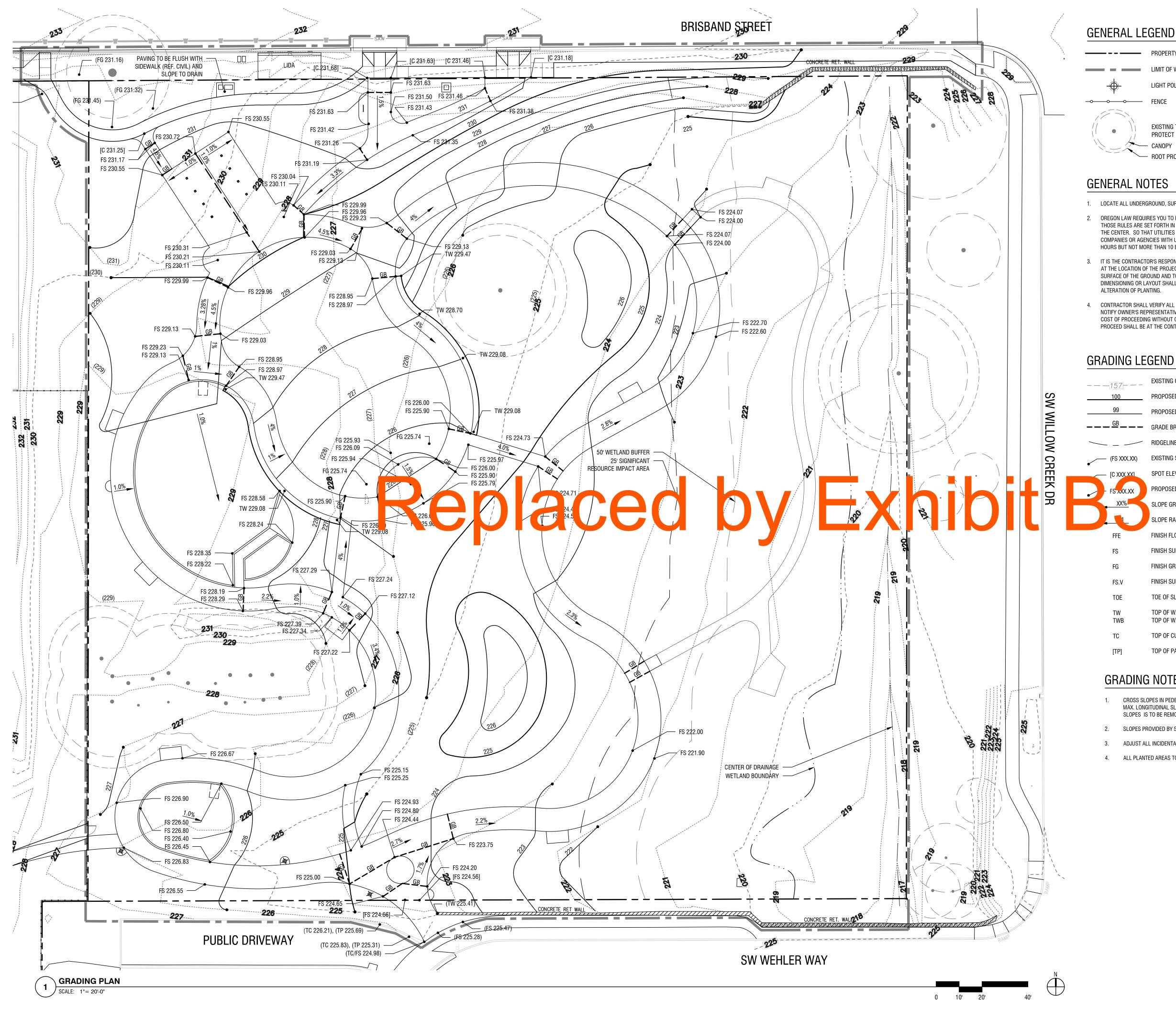
L1.10

Project

FROG POND NEIGHBORHOOD PARK

# Sheet Title

SITE - ENLARGED PLANS



- - LIMIT OF WORK
  - LIGHT POLE, REF. ELEC.
  - FENCE

EXISTING TREE TO REMAIN, PROTECT CANOPY - ROOT PROTECTION ZONE

1. LOCATE ALL UNDERGROUND, SURFACE AND OVERHEAD UTILITIES PRIOR TO ANY WORK.

2. OREGON LAW REQUIRES YOU TO FOLLOW RULES ADOPTED BY THE OREGON UTILITY NOTIFICATION CENTER HOSE RULES ARE SET FORTH IN OAR 952-001-0090. YOU MAY OBTAIN COPIES OF THE RULES BY CALLING THE CENTER. SO THAT UTILITIES MAY BE ACCURATELY LOCATED, EXCAVATORS MUST NOTIFY ALL PERTINENT COMPANIES OR AGENCIES WITH UNDERGROUND UTILITIES IN THE PROJECT AREA AT LEAST 48 BUSINESS-DAY HOURS BUT NOT MORE THAN 10 BUSINESS DAYS PRIOR TO COMMENCING AN EXCAVATION.

3. IT IS THE CONTRACTOR'S RESPONSIBILITY TO ASCERTAIN ALL FACTS CONCERNING CONDITIONS TO BE FOUND AT THE LOCATION OF THE PROJECT INCLUDING PHYSICAL CHARACTERISTICS ABOVE AND BELOW THE SURFACE OF THE GROUND AND TO FULLY EXAMINE THE PLANS AND SPECIFICATIONS. ANY DISCREPANCIES IN DIMENSIONING OR LAYOUT SHALL BE BROUGHT TO THE ATTENTION OF THE AGENCY PRIOR TO THE

4. CONTRACTOR SHALL VERIFY ALL DIMENSIONS AND CONDITIONS PRIOR TO EACH PHASE OF CONSTRUCTION NOTIFY OWNER'S REPRESENTATIVE PRIOR TO PROCEEDING WITH WORK. WHERE CONFLICT IS IDENTIFIED, COST OF PROCEEDING WITHOUT OWNER'S REPRESENTATIVE WRITTEN CLARIFICATION AND AUTHORIZATION TO PROCEED SHALL BE AT THE CONTRACTOR'S EXPENSE.

- EXISTING CONTOUR 1 FT INTERVAL
- PROPOSED MAJOR CONTOUR 5 FT INTERVAL
- PROPOSED MINOR CONTOUR -1 FT INTERVAL
- ---- GRADE BREAK
  - \_\_\_\_ RIDGELINE OF BERM
    - EXISTING SPOT ELEVATION GRADE
    - SPOT ELEVATION, REF. CIVIL
    - PROPOSED SPOT ELEVATION
    - SLOPE GRADIENT, FOR REFERENCE ONLY

    - SLOPE RATIO (RUN:RISE), FOR REFERENCE ONLY
    - FINISH FLOOR ELEVATION, REF ARCH
    - FINISH SURFACE ELEVATION (PAVING) FINISH GRADE ELEVATION (SOFTSCAPE)
    - FINISH SURFACE ELEVATION UTILITY VAULT LID
    - TOE OF SLOPE
    - TOP OF WALL ELEVATION TOP OF WALL ELEVATION AT BREAK TOP OF CURB ELEVATION

    - TOP OF PAVEMENT, REF. CIVIL

# **GRADING NOTES**

- CROSS SLOPES IN PEDESTRIAN AREAS TO BE 2% MAX. LONGITUDINAL SLOPES ON WALKWAYS TO BE 5% MAX. LONGITUDINAL SLOPES ON PEDESTRIAN RAMPS TO BE 8% MAX. ANY PAVING EXCEEDING THESE SLOPES IS TO BE REMOVED AND REPLACED AT THE CONTRACTOR'S EXPENSE.
- SLOPES PROVIDED BY SLOPE ARROW ARE FOR REFERENCE ONLY
- ADJUST ALL INCIDENTAL STRUCTURES, MANHOLE LIDS, VALVE BOXES, ETC. TO FINISH GRADE.
- 4. ALL PLANTED AREAS TO SLOPE AWAY FROM BUILDINGS AT 2% MIN.



# Mayer/Reed

Mayer/Reed, Inc. 319 SW Washington St. Suite 820 Portland, Oregon 97204 503.223.5953 www.mayerreed.com

# NOT FOR CONSTRUCTION

Revisions

Submittal / Date LAND USE PERMIT

03.28.2024

L3.01

Project FROG POND NEIGHBORHOOD PARK

# Sheet Title

# **GRADING PLAN**

# PLANT SCHEDULE

TREES

SYMBOL	CODE	BOTANICAL NAME	COMMON NAME	MITIGATION / ROW SIZE	RESTORATION SIZE	NOTES	QTY.
$\bigodot$	AM	ACER MACROPHYLLUM	BIG LEAF MAPLE	2" CAL./B&B	-	-	1
	CO	CERCIS OCCIDENTALIS	WESTERN REDBUD	2" CAL./B&B	1/2" CAL./B&B	-	5
ů.	MS	Magnolia × Soulangeana	SAUCER MAGNOLIA	2" CAL./B&B	-	SPECIMEN QUALITY	1
	MF	MALUS FUSCA	WESTERN CRABAPPLE	-	1/2" CAL./B&B	SINGLE TRUNK NOT STANDARD OR GRAFTED FORM	5
	PP	PINUS PONDEROSA 'WILLAMETTENSIS'	WILLAMETTE VALLEY PONDEROSA PINE	-	4' - 6' HT/B&B	STRONG CENTRAL LEADER	4
	PE	PRUNUS EMARGINATA	WILD CHERRY	-	1/2" CAL./B&B	SINGLE TRUNK NOT STANDARD OR GRAFTED FORM	7
	QG	QUERCUS GARRYANA	OREGON WHITE OAK	-	1/2" CAL./B&B	SINGLE TRUNK NOT STANDARD OR GRAFTED FORM	8
$\begin{array}{c}  \\ \hline \\ \\ \\ \\ \\ \\ \\ \\ \\ \\ \\ \\ \\ \\ \\ \\ \\ $	SS	SALIX SITCHENSIS	SITKA WILLOW	-	1/2" CAL./B&B	-	8
))	SG	SEQUOIADENDRON GIGANTEUM	GIANT SEQUOIA	6' - 8' HT/B&B	-	STRONG CENTRAL LEADER	2
	TC	TILIA CORDATA	BIGLEAF LINDEN	2" CAL./B&B	-	Re	SALV 20 SEET LEES)

ON PLAN "S" DESIGNATES SALVAGED TREE

"R" DESIGNATES RESTORATION TREE

SYMBOL	CODE	BOTANICAL NAME	COMMON NAME	SPACING	SIZE	NOTES
SHRUB AREAS, REST	I Foration - E	DENSE SPACING				
	ACC	ACER CIRCINATUM	VINE MAPLE	AS SHOWN	1 GAL	
· / / / / / / / / / / / / / / / / / / /	COS	CORNUS SERICEA VAR. SERICEA	RED TWIG DOGWOOD	AS SHOWN	1 GAL	
· / / / / / / / / / / / / / / / / / / /	ELG	ELYMUS GLAUCUS	BLUE WILDRYE	18" O.C.	1 GAL	
· · · · · · · · · · · · · · · · · · ·	DEC	DESCHAMPSIA CESPITOSA	TUFTED HAIRGRASS	18" O.C.	1 GAL	
· · · · · · · · · · · · · · · · · · ·	LOI	LONICERA INVOLUCRATA	BLACK TWINBERRY	AS SHOWN	1 GAL	
· · · · · · · · · · · · · · · · · · ·	LUR	LUPINUS RIVULARIS	RIVER LUPINE	18" O.C.	1 GAL	
· · · · · · · · · · · · · · · · · · ·	РНС	PHYSOCARPUS CAPITATUS	PACIFIC NINEBARK	36" O.C.	1 GAL	
· / / / / / / / / / / / / / / / / / / /	OEC	OEMLERIA CERASIFORMIS	OSOBERRY	AS SHOWN	1 GAL	
· / / / / / / / / / / / / / / / / / / /	RIS	RIBES SANGUINEUM	RED-FLOWERING CURRANT	AS SHOWN	1 GAL	
· · · · · · · · · · · · · · · · · · ·	ROP	ROSA PISOCARPA	CLUSTERED ROSE	AS SHOWN	1 GAL	
	SCS	SCHIZACHYRIUM SCOPARIUM	LITTLE BLUESTEM	24" 0.C.	1 GAL	
· · · · · · · · · · · · · · · · · · ·	SPD	SPIRAEA DOUGLASII	DOUGLAS SPIREA	24" O.C.	1 GAL	
	1	VIBURNUM TRILOBUM	HIGHBUSH CRANBERRY	AS SHOWN	1 GAL	

# PLANTING AREAS

LANTING ARE	EAS							1. DO NOT BEGIN PLANTING UNTIL IRRIGATION SYSTEM IS INST
SYMBOL	CODE	BOTANICAL NAME	COMMON NAME	SPACING	SIZE	NOTES		2. DO NOT BEGIN PLANTING UNTIL SOIL PREPARATION IS COMI WITHIN SHRUB AREAS IS XX INCHES DEPTH WITH 2 INCHES WITHIN LAWN AREAS IS XX INCHES.
HRUB AREAS - ORNA	AMENTAL S	PACING						3. LOCATE PLANTS AS DIMENSIONED ON THE PLANS AND AS S PLANT SPACING IS MEASURED CENTER TO CENTER. PLANT
	ACM	ACHILLEA MILLEFOLIUM	YARROW	18" O.C.	1 GAL			<ol> <li>LANDSCAPE ARCHITECT TO MEET FIELD CONDITIONS.</li> <li>VERIFY ALL QUANTITIES AND VARIETIES SHOWN ON THE DR.</li> </ol>
	ACC	ACER CIRCINATUM	VINE MAPLE	AS SHOWN	10 GAL	3 OR 5 STEMS		MUST APPROVE ANY NECESSARY SUBSTITUTIONS DURING S PROCESS TO BE ESTABLISHED AT PRE-CONSTRUCTION MEE
	ARU	ARCTOSTAPHYLOS UVA-URSI	BEARBERRY	36" O.C.	1 GAL			<ol> <li>THOROUGHLY WATER IN ALL PLANTS WITHIN 6 HOURS OF P</li> <li>APPLY SPECIFIED MULCH OVER PLANTING AREAS WITHIN TY</li> </ol>
	CET	CEANOTHUS THYRSIFLORUS	BLUE BLOSSOM	36" O.C.	5 GAL			<ul><li>UNLESS OTHERWISE NOTED.</li><li>ALL PLANTS ARE REQUIRED TO MEET AMERICAN STANDARE Z60.1-2014.</li></ul>
	COS	CORNUS SERICEA VAR. SERICEA	RED TWIG DOGWOOD	AS SHOWN	5 GAL			8. TO CALCULATE THE QUANTITY OF PLANTS PER AREA, USE T TRIANGULAR SPACING 9" 12" 15" 18"
	GAS	GAULTHERIA SHALLON	SALAL	36" O.C.	1 GAL			SQUARE FT MULTIPLIER         2.053         1.155         0.739         0.51
	HOD	HOLODISCUS DISCOLOR	OCEANSPRAY	AS SHOWN	5 GAL			
	IRT	IRIS TENAX	OREGON IRIS	18" O.C.	1 GAL			
	LOC	LONICERA CILIOSA	WESTERN TRUMPET HONEYSUCKLE	36" O.C.	5 GAL			
	LOI	LONICERA INVOLUCRATA	BLACK TWINBERRY	AS SHOWN	5 GAL			
	MAA	Mahonia aquifolium	OREGON GRAPE	36" O.C.	5 GAL			
	MAR	MAHONIA REPENS	CREEPING OREGON GRAPE	24" 0.C.	1 GAL			
	OEC	OEMLERIA CERASIFORMIS	OSOBERRY	AS SHOWN	5 GAL			
	PHL	PHILADELPHUS LEWISII	MOCK ORANGE	36" O.C.	1 GAL			
		POL ITILL CRUTIC	POT CILLA TO TICO	6" 0.C.	1 GAI		hik	
	JN	IOSA NG KANA	NTKA SE	36" O.C.				it B3
	RIS	RIBES SANGUINEUM	RED-FLOWERING CURRANT	36" O.C.	1 GAL			
	RUH	RUDBECKIA HIRTA	BLACK-EYED SUSAN	18" O.C.	1 GAL			
	SAR	SAMBUCUS RACEMOSA	RED ELDERBERRY	AS SHOWN	5 GAL			
	SCS	SCHIZACHYRIUM SCOPARIUM	LITTLE BLUESTEM	24" 0.C.	1 GAL			
	SPB	SPIRAEA BETULIFOLIA	SPIRAEA BETULIFOLIA	24" 0.C.	1 GAL			
	SYA	SYMPHORICARPOS ALBUS	SNOWBERRY	36" O.C.	1 GAL			
	VAO	VACCINIUM OVATUM	EVERGREEN HUCKLEBERRY	60" O.C.	5 GAL			
	VAP	VACCINIUM PARVIFOLIUM	RED HUCKLEBERRY	AS SHOWN	5 GAL		-	
	VIT	VIBURNUM TRILOBUM	HIGHBUSH CRANBERRY	AS SHOWN	1 GAL			
<u>ŁUŻEŻŻEŻŻEŻ</u> Shrub Areas, rest	ORATION -	LOOSE SPACING					-	
<i>\</i>	7	ACER CIRCINATUM	VINE MAPLE	6 FT 0.C.	3 GAL	25%		
	7 MANE	MAHONIA NERVOSA	LANCE-LEAFED OREGON GRAPE	6 FT 0.C.	1 GAL	25%		
, N, N, N, V, V, V, A, A, V, V, V, T, M, A, N, N, V, V, T,		POLYSTICHUM MUNITUM	WESTERN SWORD FERN	6 FT 0.C.	1 GAL	25%		
× × / / / × / × / × / ×				0110.0.		2070		

# LAYOUT IN SPECIES GROUPS OF 5 - 7 PLANTS

SEED MIXS		
MEAD	MEADOW MIX	REF. SPECS
LAWN	SUN/SHADE SEED MIX	REF. SPECS

# PLANTING NOTES

- 1. DO NOT BEGIN PLANTING UNTIL IRRIGATION SYSTEM IS INSTALLED, TESTED AND APPROVED.
- 2. DO NOT BEGIN PLANTING UNTIL SOIL PREPARATION IS COMPLETE AND APPROVED. TOPSOIL DEPTH WITHIN SHRUB AREAS IS XX INCHES DEPTH WITH 2 INCHES MULCH TOP DRESSING. PLANTING SOIL WITHIN LAWN AREAS IS XX INCHES.
- 3. LOCATE PLANTS AS DIMENSIONED ON THE PLANS AND AS SHOWN IN THE PLANT SCHEDULE. PLANT SPACING IS MEASURED CENTER TO CENTER. PLANT LOCATIONS MAY BE ADJUSTED BY THE LANDSCAPE ARCHITECT TO MEET FIELD CONDITIONS.
- 4. VERIFY ALL QUANTITIES AND VARIETIES SHOWN ON THE DRAWINGS PRIOR TO ORDERING. OWNER MUST APPROVE ANY NECESSARY SUBSTITUTIONS DURING SUBMITTALS PROCESS. REVIEW PROCESS TO BE ESTABLISHED AT PRE-CONSTRUCTION MEETING.
- 5. THOROUGHLY WATER IN ALL PLANTS WITHIN 6 HOURS OF PLANTING.
- 6. APPLY SPECIFIED MULCH OVER PLANTING AREAS WITHIN TWO DAYS OF INSTALLING PLANTS, UNLESS OTHERWISE NOTED.
- 7. ALL PLANTS ARE REQUIRED TO MEET AMERICAN STANDARD FOR NURSERY STOCK, ANSI Z60.1-2014.
- TRIANGULAR SPACING 9" 12" 15" SQUARE FT MULTIPLIER 2.053 1.155 0.73

8. TO CALCULATE THE QUANTITY OF PLANTS PER AREA, USE THE FOLLOWING SPACING MULTIPLIERS:

)"	18"	24"	30"	36"	48"
39	0.513	0.289	0.185	0.128	0.072



# Mayer/Reed

Mayer/Reed, Inc. 319 SW Washington St. Suite 820 Portland, Oregon 97204 503.223.5953 www.mayerreed.com

> NOT FOR CONSTRUCTION

Revisions

Submittal / Date LAND USE PERMIT

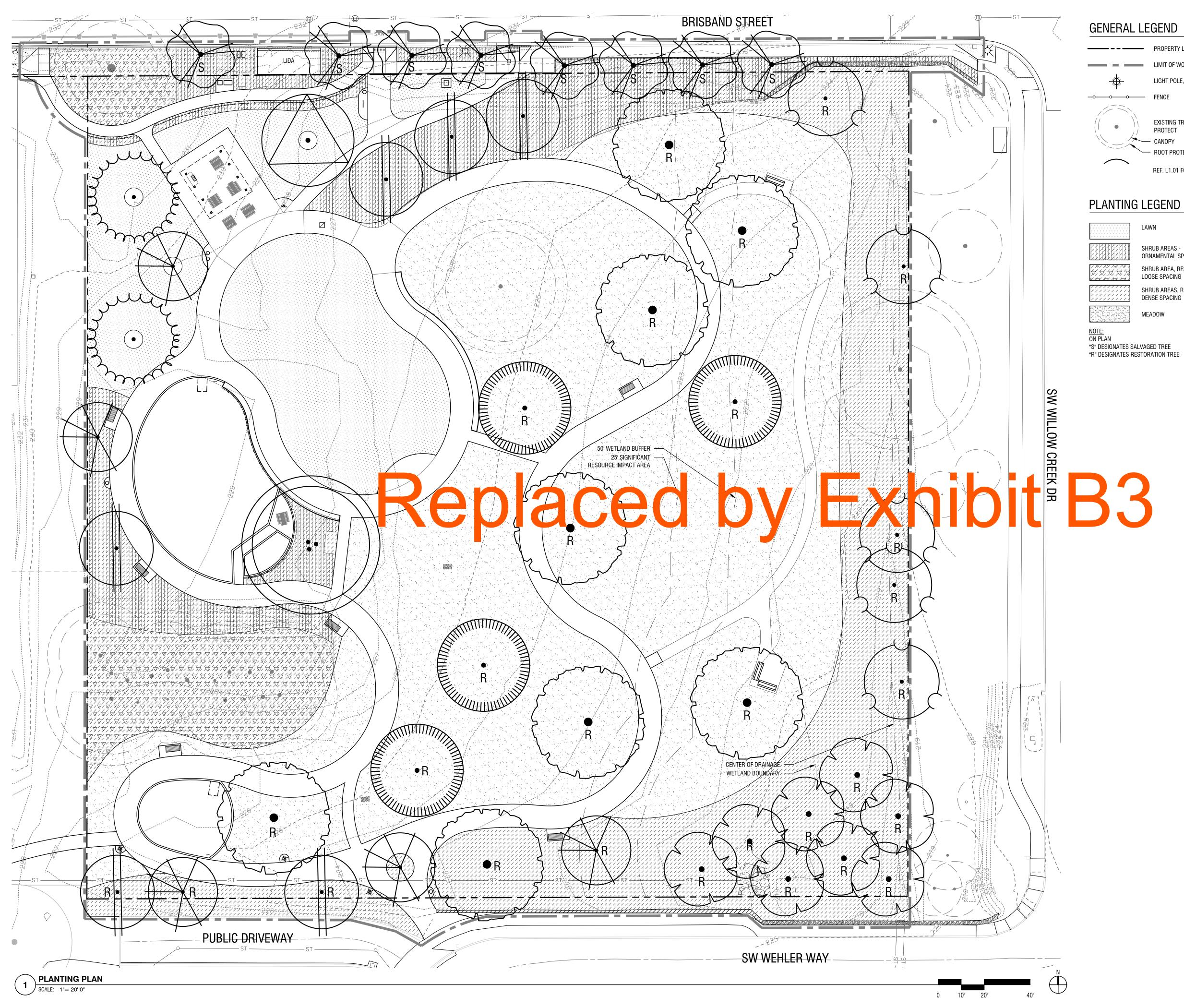
03.28.2024

**Project** FROG POND NEIGHBORHOOD PARK

# Sheet Title

PLANT SCHEDULE AND NOTES





- PROPERTY LINE
  - LIMIT OF WORK
  - LIGHT POLE, REF. ELEC.

PROTECT — CANOPY - ROOT PROTECTION ZONE

EXISTING TREE TO REMAIN,

REF. L1.01 FOR GENERAL NOTES

LAWN

SHRUB AREAS -ORNAMENTAL SPACING SHRUB AREA, RESTORATION -LOOSE SPACING SHRUB AREAS, RESTORATION -DENSE SPACING

MEADOW



# Mayer/Reed

Mayer/Reed, Inc. 319 SW Washington St. Suite 820 Portland, Oregon 97204 503.223.5953 www.mayerreed.com

> NOT FOR CONSTRUCTION

Revisions

Submittal / Date LAND USE PERMIT

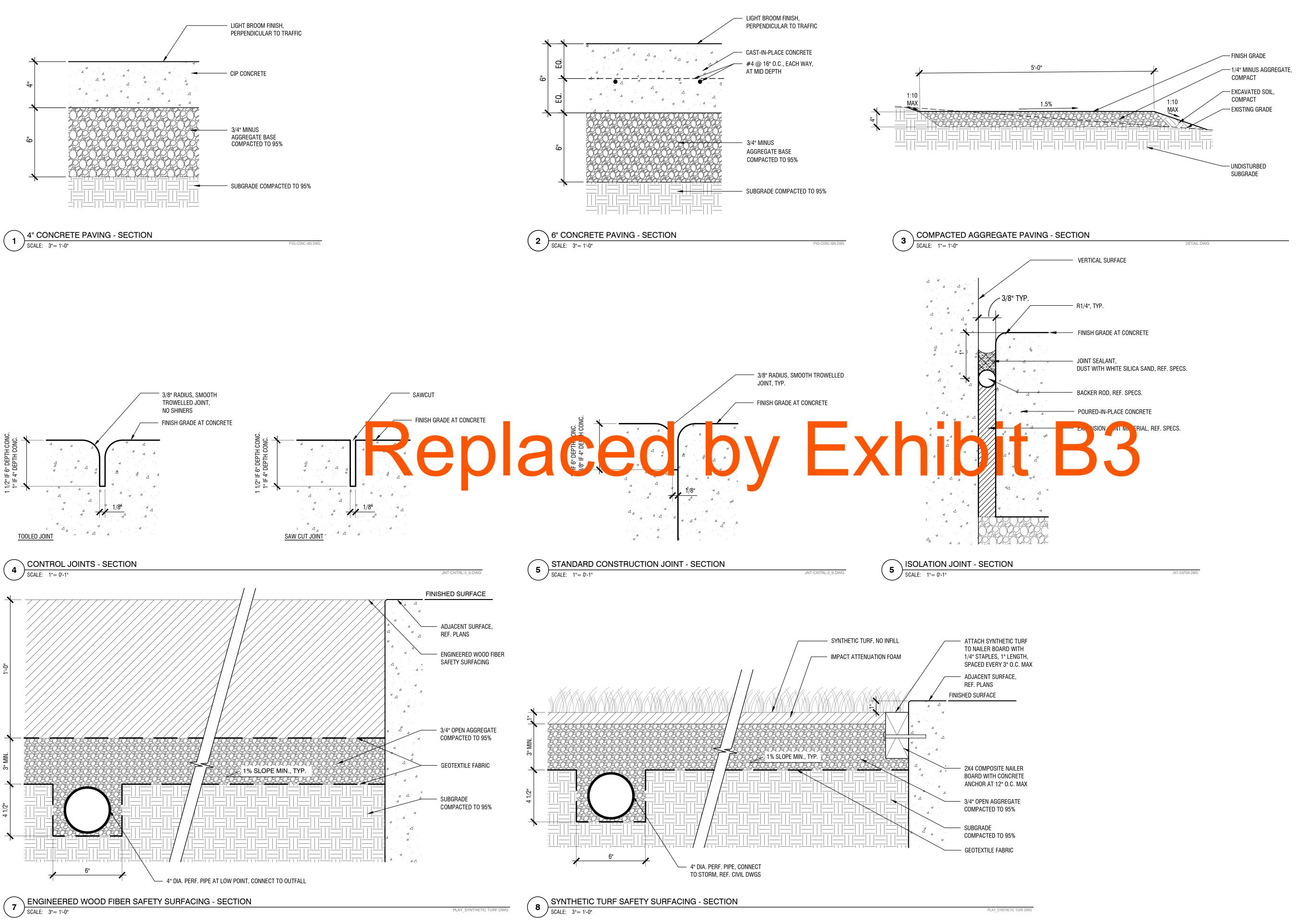
03.28.2024

L5.01

**Project** FROG POND NEIGHBORHOOD PARK

**Sheet Title** 

PLANTING PLAN





# Mayer/Reed

Mayer/Reed, Inc. 319 SW Washington St. Suite 820 Portland, Oregon 97204 503.223.5953 www.mayerreed.com

# NOT FOR CONSTRUCTION

Revisions

Submittal / Date LAND USE PERMIT

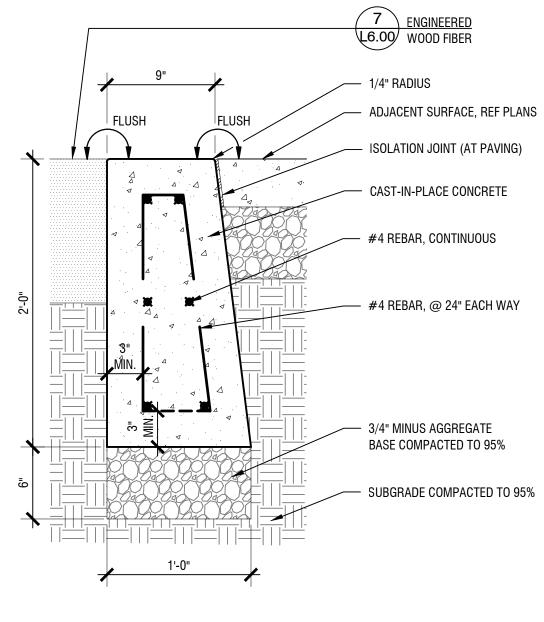
03.28.2024

L6.00

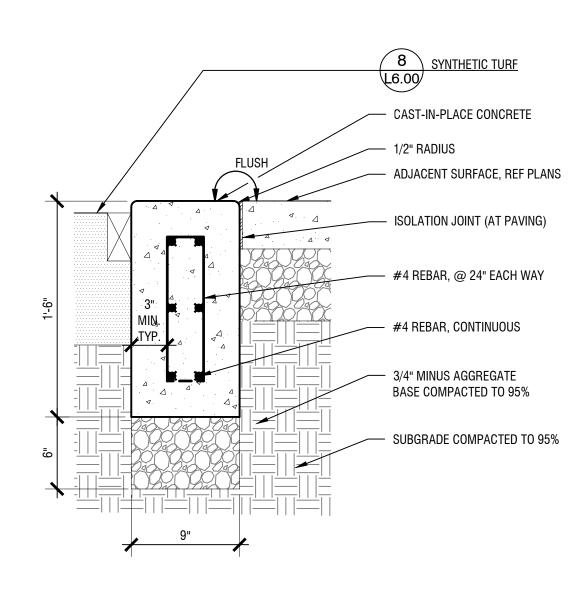
Project FROG POND NEIGHBORHOOD PARK

# **Sheet Title**

SITE DETAILS - PAVING



PVG-CONC-HEADER.DWG

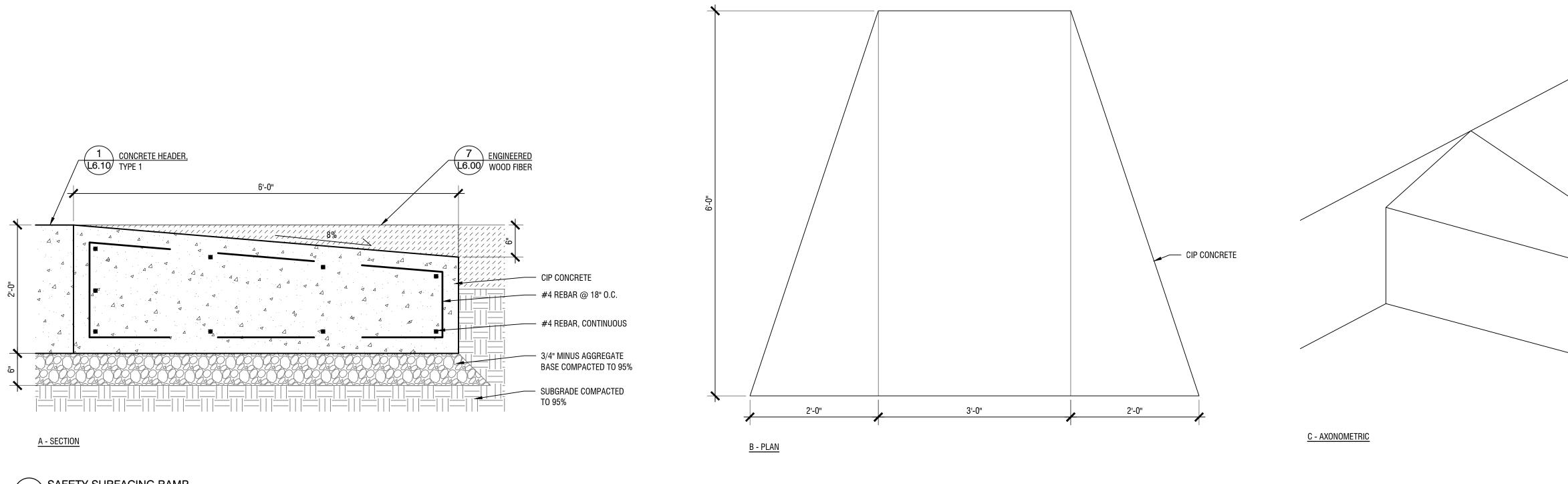


 $\uparrow$  CONCRETE HEADER, TYPE 1 - SECTION **1** SCALE: 1 1/2"= 1'-0"

CONCRETE HEADER, TYPE 2 - SECTION **2 SCALE:** 1 1/2"= 1'-0"

# Replaced by Exhibit B3

PVG-CONC-HEADER.DWG





# Mayer/Reed

Mayer/Reed, Inc. 319 SW Washington St. Suite 820 Portland, Oregon 97204 503.223.5953 www.mayerreed.com

> NOT FOR CONSTRUCTION

Revisions

Submittal / Date LAND USE PERMIT

03.28.2024

L6.10

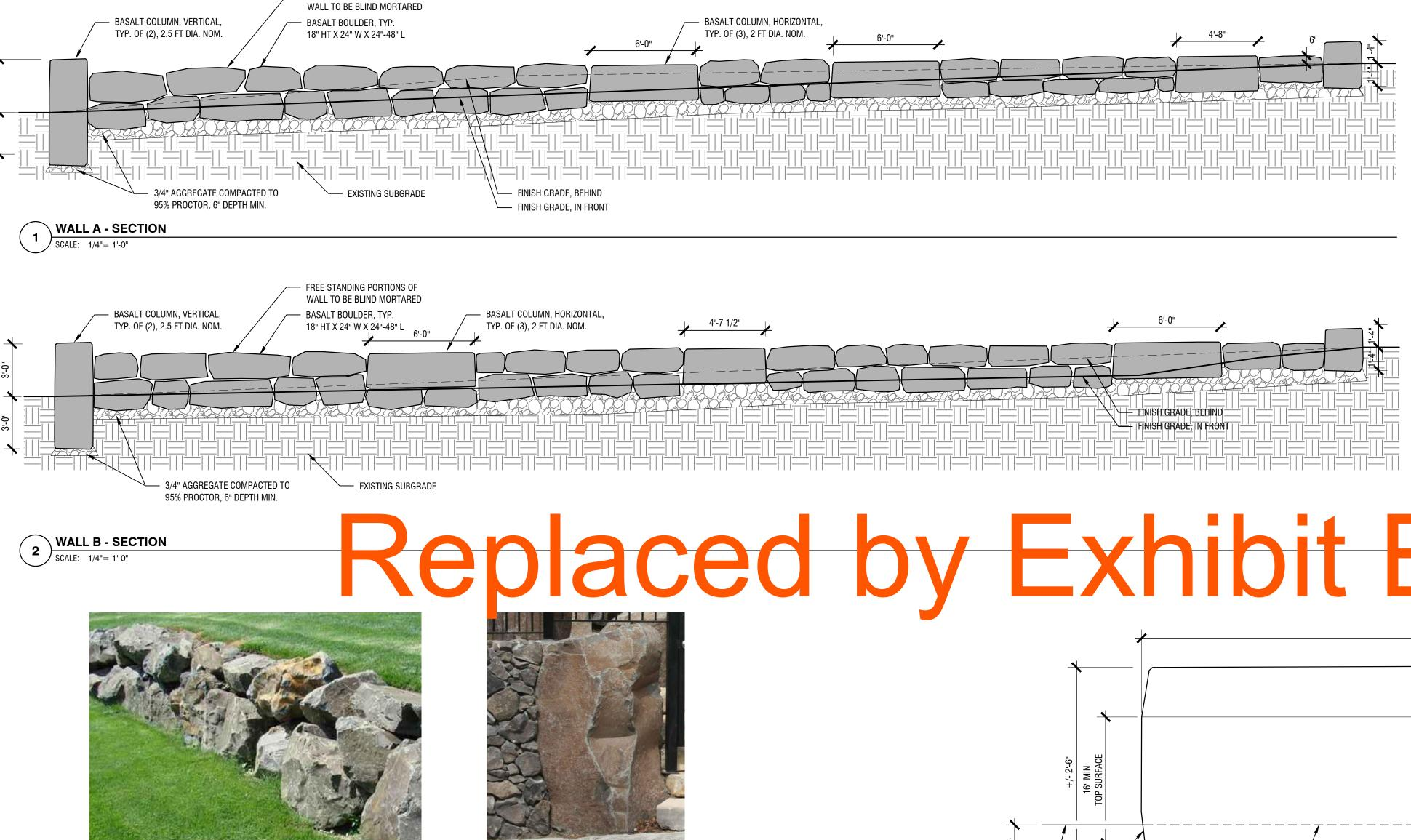
Project FROG POND NEIGHBORHOOD PARK

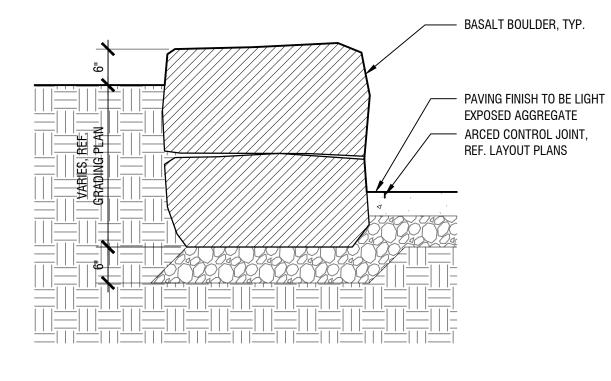
# **Sheet Title**

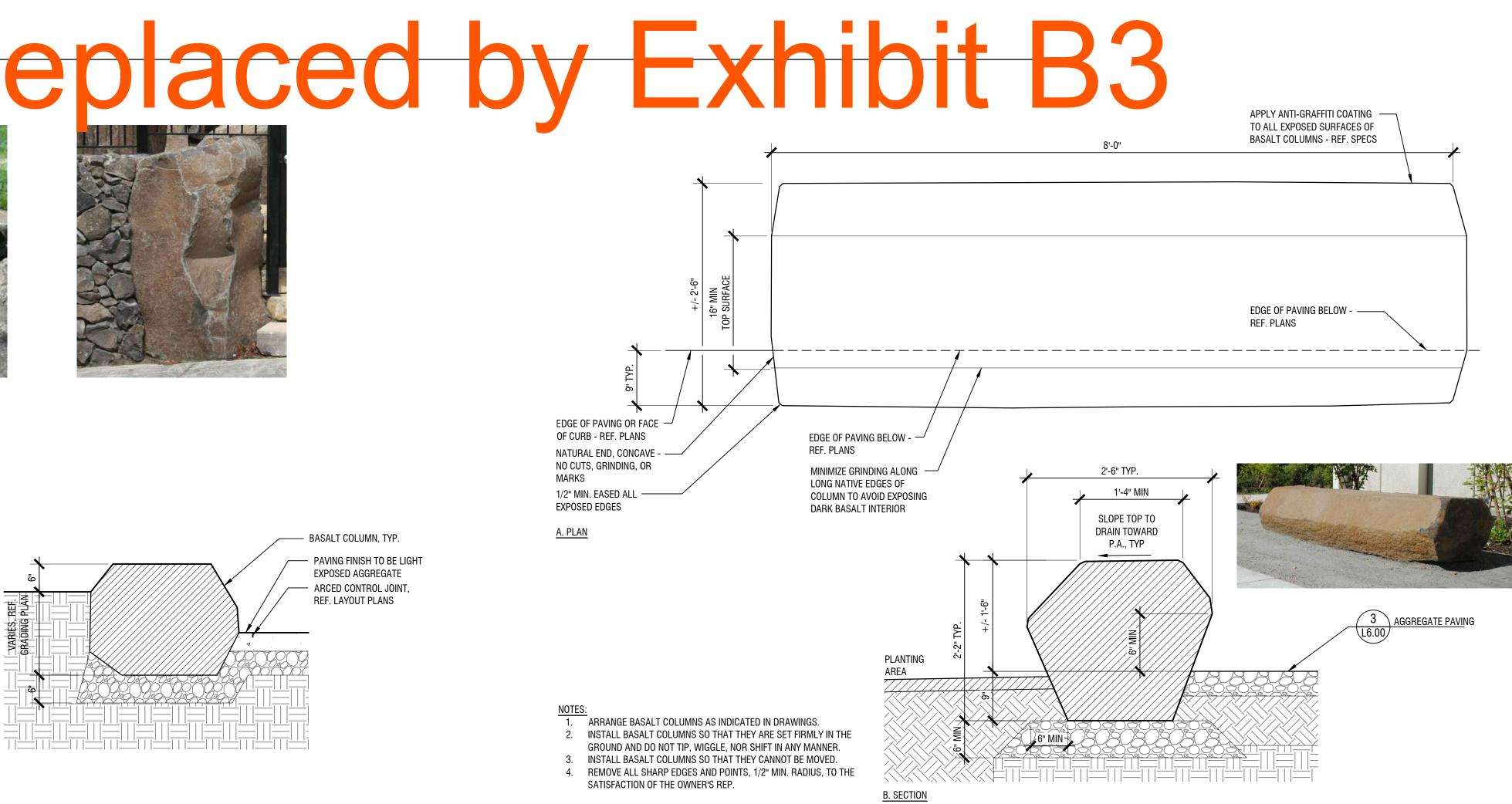
SITE DETAILS -WALLS & CURBS

Sheet No.

pvg-safety surfacing ramp.D









L6.00 SITE DETAILS.DWG

FREE STANDING PORTIONS OF

WALL, AT COLUMNS - SECTION 4 SCALE: 3/4"= 1'-0"

→ BASALT COLUMN - HORIZONTAL 5

SCALE: 1"= 1'-0"

L6.00 SITE DETAILS.DWG



# Mayer/Reed

Mayer/Reed, Inc. 319 SW Washington St. Suite 820 Portland, Oregon 97204 503.223.5953 www.mayerreed.com

> NOT FOR CONSTRUCTION

Revisions

Submittal / Date LAND USE PERMIT

03.28.2024

L6.11

Project FROG POND NEIGHBORHOOD PARK

# **Sheet Title**

SITE DETAILS - WALLS & CURBS





Replaced by Exhibit B3



# Mayer/Reed

Mayer/Reed, Inc. 319 SW Washington St. Suite 820 Portland, Oregon 97204 503.223.5953 www.mayerreed.com

> NOT FOR CONSTRUCTION

Revisions

Submittal / Date LAND USE PERMIT

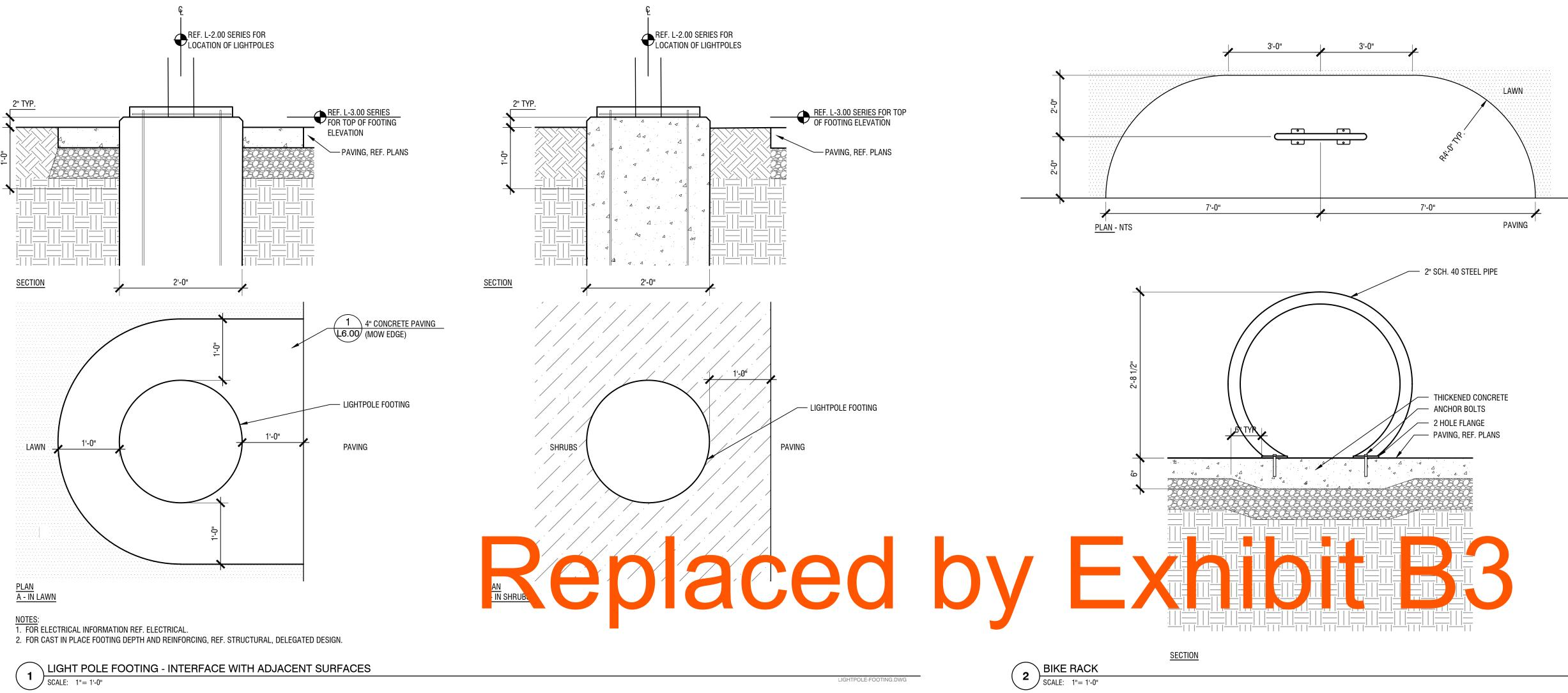
03.28.2024

Project FROG POND NEIGHBORHOOD PARK

# Sheet Title

SITE DETAILS -FENCING







# Mayer/Reed

Mayer/Reed, Inc. 319 SW Washington St. Suite 820 Portland, Oregon 97204 503.223.5953 www.mayerreed.com

> NOT FOR CONSTRUCTION

Revisions

Submittal / Date LAND USE PERMIT

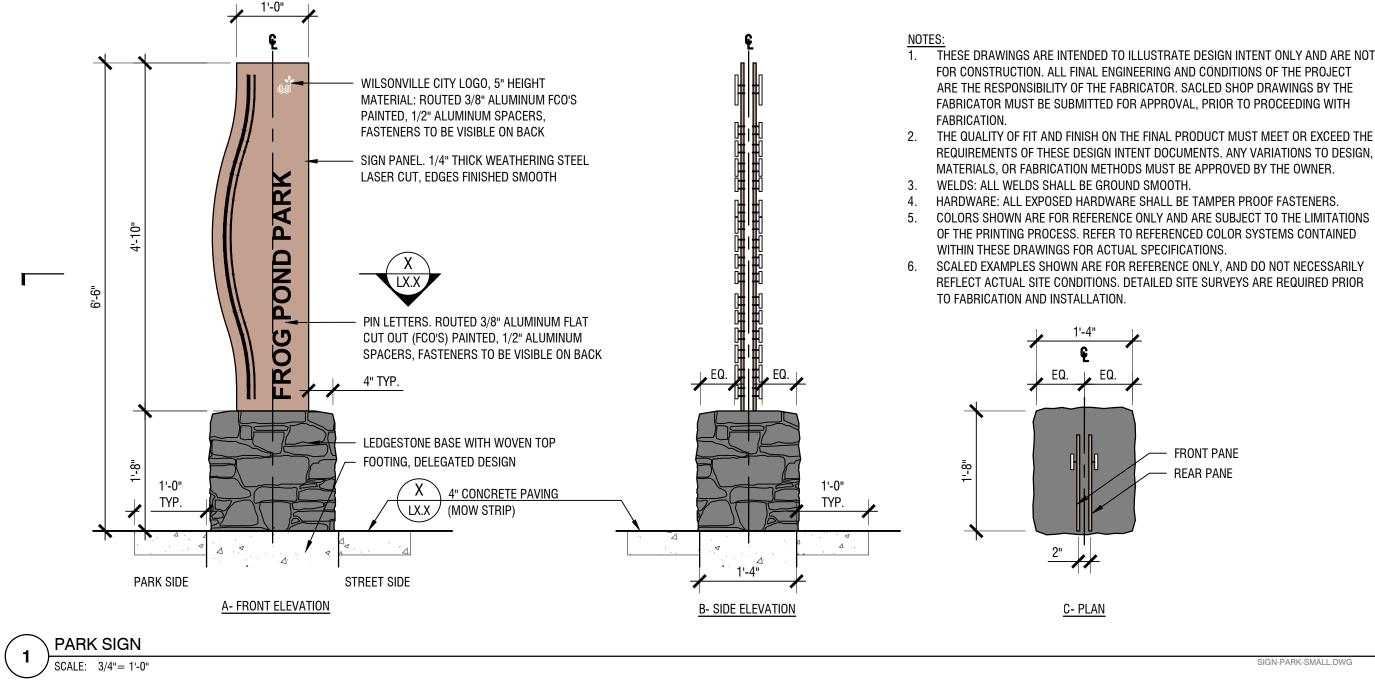
03.28.2024

Project FROG POND NEIGHBORHOOD PARK

# **Sheet Title**

SITE DETAILS - SITE FURNISHINGS





# Replaced by Exhibit B3

1. THESE DRAWINGS ARE INTENDED TO ILLUSTRATE DESIGN INTENT ONLY AND ARE NOT FOR CONSTRUCTION. ALL FINAL ENGINEERING AND CONDITIONS OF THE PROJECT ARE THE RESPONSIBILITY OF THE FABRICATOR. SACLED SHOP DRAWINGS BY THE FABRICATOR MUST BE SUBMITTED FOR APPROVAL, PRIOR TO PROCEEDING WITH

REQUIREMENTS OF THESE DESIGN INTENT DOCUMENTS. ANY VARIATIONS TO DESIGN, MATERIALS, OR FABRICATION METHODS MUST BE APPROVED BY THE OWNER.

HARDWARE: ALL EXPOSED HARDWARE SHALL BE TAMPER PROOF FASTENERS. COLORS SHOWN ARE FOR REFERENCE ONLY AND ARE SUBJECT TO THE LIMITATIONS OF THE PRINTING PROCESS. REFER TO REFERENCED COLOR SYSTEMS CONTAINED

REFLECT ACTUAL SITE CONDITIONS. DETAILED SITE SURVEYS ARE REQUIRED PRIOR



MCGREGOR LAKE LEDGESTONE



# Mayer/Reed

Mayer/Reed, Inc. 319 SW Washington St. Suite 820 Portland, Oregon 97204 503.223.5953 www.mayerreed.com

> NOT FOR CONSTRUCTION

Revisions

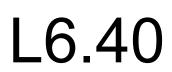
Submittal / Date LAND USE PERMIT

03.28.2024

Project FROG POND NEIGHBORHOOD PARK

# **Sheet Title**

SITE DETAILS -MISCELLANEOUS





# picnic shelter - Western Wood Structures treated Douglas fir, powdercoated steel (dark green), star ling ear meta loo (ourk grein) CEC DVEX. EX. DECEDED 1933

aged thermally modified ash



bike rack - Huntco Sol surface mounted, powdercoated (black)



grill - Bull Grills 4 burner with counter tile counter and ledger stone base BYO propane tank



bench and picnic table - Landscapeforms Gretchen

thermally modified ash, powdercoated steel (black)

waste receptacle - DuMor 70 thermally modified oak powdercoated steel (black)





Rolled bag

pet station - DOGIPOT powder coated aluminum (green)

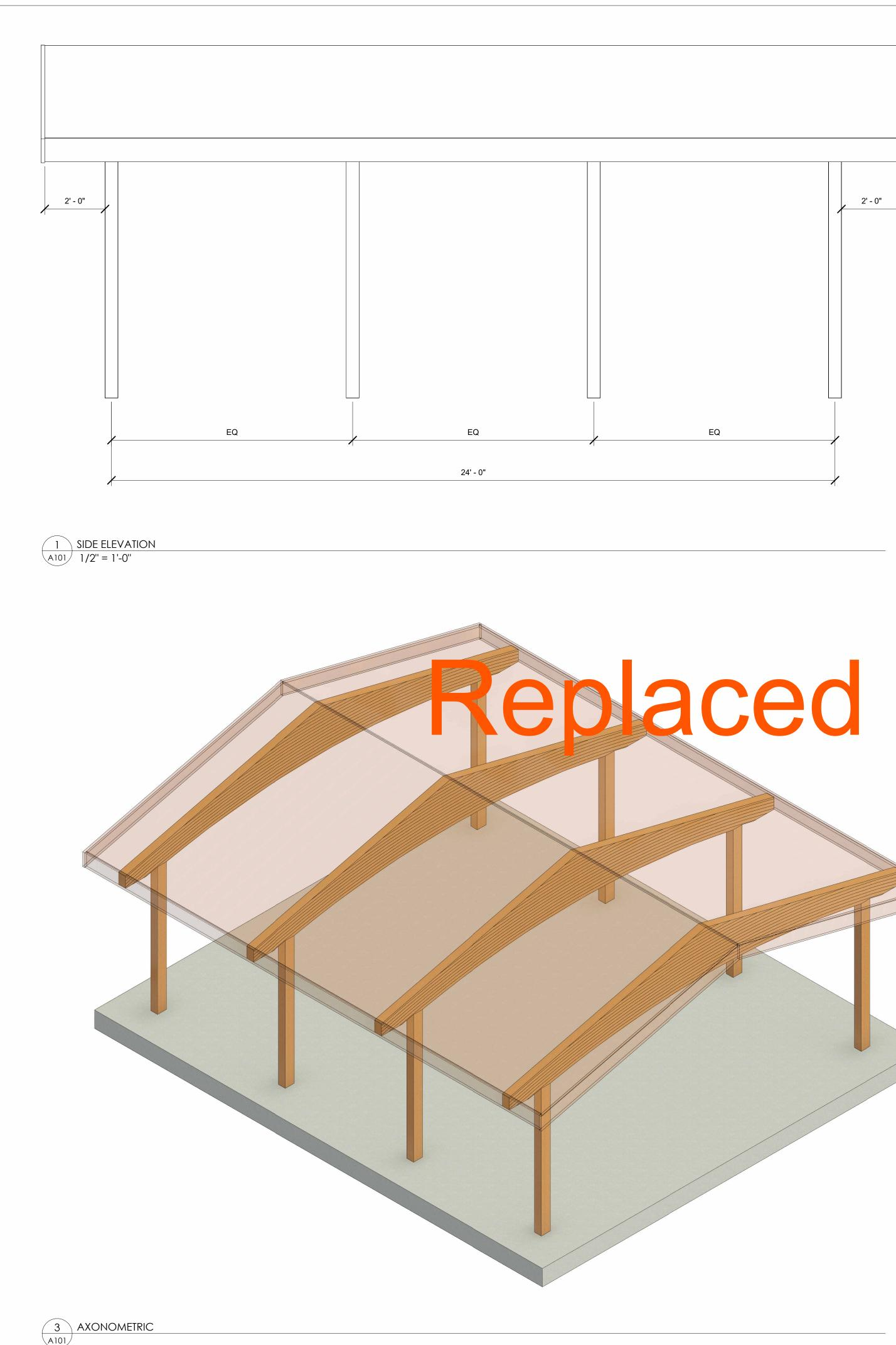


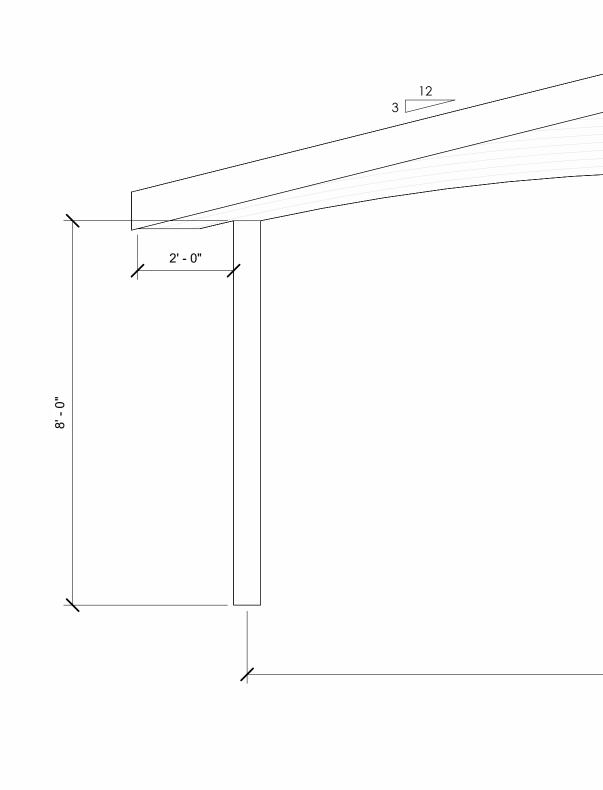


aged thermally modified oak



Most Dependable Fountain 10145SM powdercoated steel (dark green)





2 FRONT ELEVATION A101 1/2" = 1'-0"

# PRE-ENGINEERED SHELTERS

# **1.0 GENERAL REQUIREMENTS**

1.1 Description: Th	is sectio	n in <mark>c</mark>	lude	s the de	əsign	, fab	rica-tion,
and supply of the							
described on the o							0
o be f Jlan							
shall furnis <mark>ka (</mark> 1 mat		cluc	ng	onnec	ng	ree	and hard-v
for a compleminst	llatior						
es yn Criwia							
Dead Load:	psf						
	-						

Live Load: \_\_\_\_\_ psf Snow Load: \_\_\_\_\_ psf

Wind and seismic loads per local building code.

**1.3 Qualifications:** The shelter supplier must be a company spe-cializing in the design and fabrication of shelters with a minimum

of five (5) years documented experience. Approved manufacturers include:

Western Wood Structures, Inc. PO Box 130

Tualatin, Oregon 97062-0130

(800) 547-5411

# 1.4 Submittals:

1.4.1 Submit shop drawings and product data under the provisions of Section 01300. Shop drawings shall include: general framing plan, truss or beam profiles, loads, and fabrication details for all wood members and steel assemblies. Also indicate dimensions, wood grades, drilled holes, fasteners and cambers.

1.4.2 Submit design calculations stamped by a registered engineer, licensed to practice in the state where the shelter is being con-structed.1.4.3 Furnish an AITC or APA-EWS Certificate of Confor-mance stating that the glulams conform to the specifications.

1.4.4 Furnish a WCLIB or WWPA Certificate of Conformance for all sawn lumber.

1.4.5 Provide a written warranty against defects in material and workmanship for a period of five (5) years.

# 2.0 PRODUCTS 2.1 Materials:

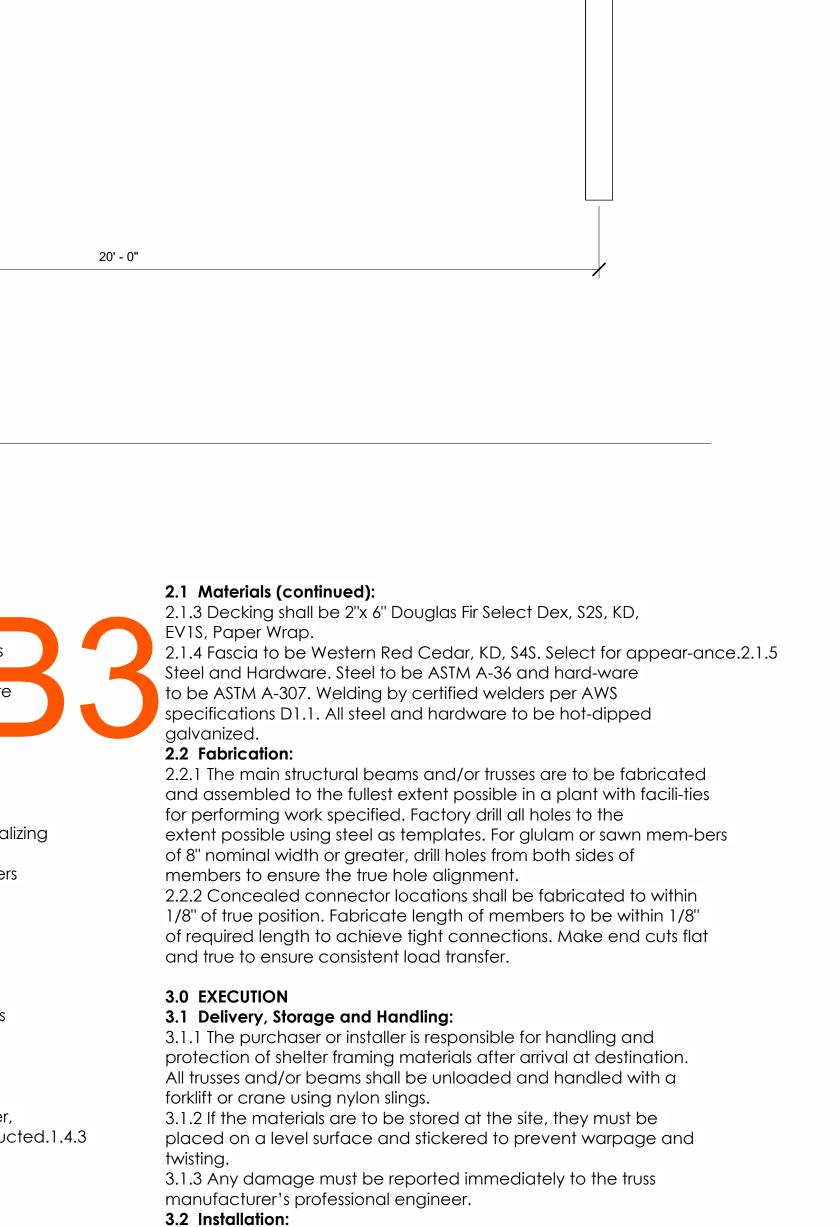
2.1.1 Glulam shall be Douglas Fir. Stress grades shall be as required by the design. The appearance shall be Premium, S3S. Adhesive shall be 100% waterproof phenolic resin glue.

2.1.2 Columns shall be Douglas Fir, S4S, KD, FOHC. Hand select for appearance, square edge. Stress grade shall be as required by design. Pressure treat for ground contact to a minimum net retention of 0.4 PCF. At the owner's option, the columns may be glulam or steel.

/! WARNING: Drilling, sawing, sanding or machining wood products can expose you to wood dust, a substance known to the State of California to cause cancer. Avoid inhaling wood dust or use a dust mask or other safeguards for personal protection. For more information go to www.P65Warnings.ca.gov/wood

This drawing is the property of Western Wood Structures, Inc. and has been prepared specifically for the job indicated. It shall not be reproduced or used on any other project without the written consent of Western Wood Structures, Inc.

	NO.	DATE	REVISIONS	ΒY



3.2.1 Install the shelter according to supplier 's shop details and installation instructions. Do not field cut, drill, or alter structural members without written approval from the pre-engineered build-ing supplier. Set framing members in locations and to elevations indicated. Make provisions for erection loads and provide tempo-rary bracing to maintain framing members true and plumb, and in true alignment until completion of erection. 3.2.2 Maintain factory-applied wrapping until roof structure is enclosed.



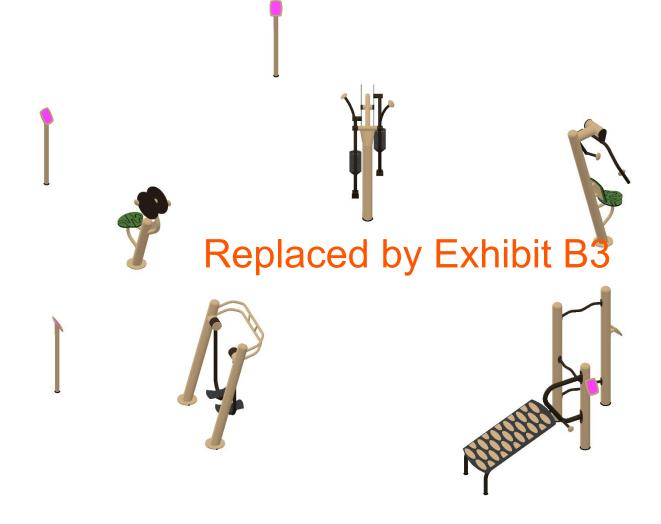
/estern Wood
tructures, Inc.
20675 SW 105th Ave
P.O. Box 130
Tualatin, Oregon 97062
503-692-6900
WWSI.com

OJECT:							
CATION:							
CHITECT:							
IGINEER:							
ONTRACTOR:_							
AWN BY:	BJM	DATE	3/25/24	JOB NO.	23-	H-115	
HECKED BY: ATE PRINTED:		DATE		PLOT D		sht. _1_of	1
							-

# **Frog Pond Park Fitness**



27227 SW Stafford Road | Wilsonville, OR 97070



**Buell Recreation** 

7327 Barnes Road #601 | Portland, OR 97725 | 503-922-1650

OUR MISSION IS TO BRING PLAY THAT MOVES YOU® TO COMMUNITIES AROUND THE WORLD

Proposal 907-180072-1 | 2/8/2024



# **DESIGN SUMMARY**

Buell Recreation is very pleased to present this Proposal for consideration for the Frog Pond Park Fitness located in Wilsonville. BCI Burke Company, LLC has been providing recreational playground equipment for over 100 years and has developed the right mix of world-class capabilities to meet the initial and continuing needs of City of Wilsonville. We believe our proposal will meet or exceed your project's requirements and will deliver the greatest value to you.

The following is a summary of some of the key elements of our Proposal:

- Project Name: Frog Pond Park Fitness
- Project Number: 907-180072-1
- User Capacity: 8
- Age Groups: 13Plus
- Dimensions: 33' 11"x33' 2"
- Designer Name: Pa Der Vang


Buell Recreation has developed a custom playground configuration based on the requirements as they have been presented for the Erog Pond Park Eitness playground project. Our custom design will 00 20 Cere and at provible playground environment that is aesthetically pleasing, full of fun for all users and uniquely satisfies your specific requirements. In addition, proposal # 907-180072-1 has been designed with a focus on safety, and is fully compliant with ASTM F1487 and CPSC playground safety standards.


We invite you to review this proposal for the Frog Pond Park Fitness playground project and to contact us with any questions that you may have.

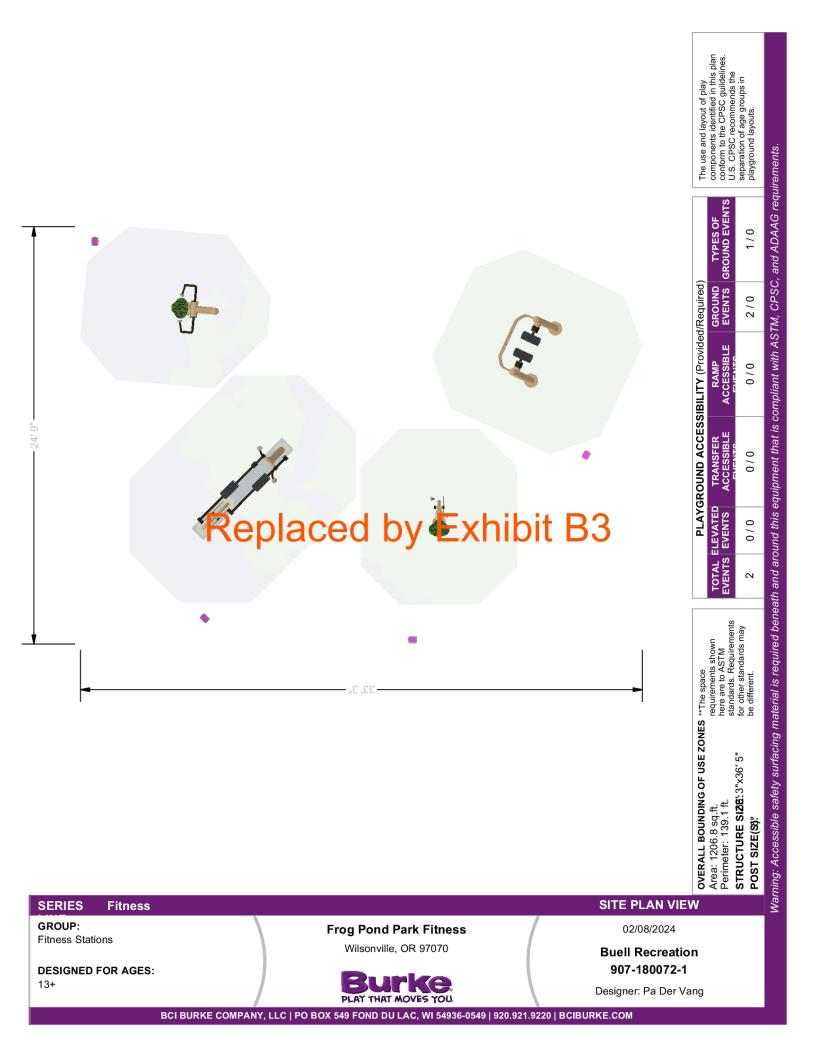
Thank you in advance for giving us the opportunity to make this project a success.

OUR MISSION IS TO BRING PLAY THAT MOVES YOU TO COMMUNITIES AROUND THE WORLD

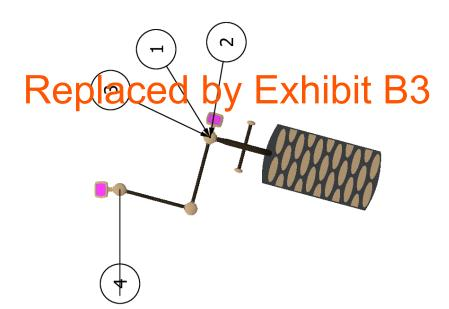
Proposal 907-180072-1 | 2/8/2024





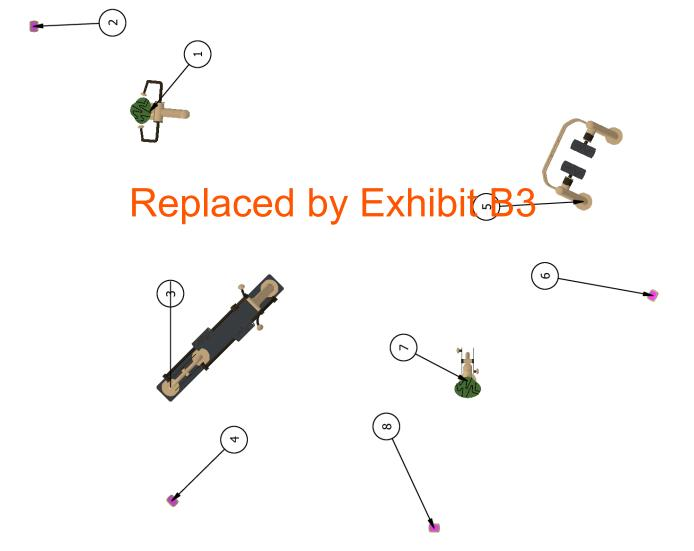


ITEM	ITEM COMP.	DESCRIPTION
1	370-1597	370-1597 STRETCH BEAMS
2	370-1601	370-1601 CORE STATION
3	570-2659	570-2659 SIGN, CORE STATION
4	570-2657	570-2657 SIGN, STRETCH BEAMS




SERIES Fitness   Nucleus		COMPONENT VIEW
GROUP: FIT-2672	Frog Pond Park Fitness	02/08/2024
FII-2072	Wilsonville, OR 97070	<b>Buell Recreation</b>
DESIGNED FOR AGES:	<b>D</b> uml <i>e</i> o	907-180072-1
13+	Burke. PLAY THAT MOVES YOU	Designer: Pa Der Vang

DESCRIPTION	570-2690 INVIGORATE FITNESS CHEST PRESS	570-2698 FS SIGN INVIGORATE CHEST PRESS	570-2686 INVIGORATE FITNESS ELLIPTICAL	570-2700 FS SIGN INVIGORATE ELLIPTICAL	570-2691 INVIGORATE FITNESS STRIDER	570-2697 FS SIGN INVIGORATE STRIDER	570-2730 INVIGORATE HAND CYCLE	570-2731 FS SIGN, INVIGORATE HAND CYCLE
	INVIGORATE FITN	FS SIGN INVIGOR	INVIGORATE FITN	FS SIGN INVIGOR	INVIGORATE FITN	FS SIGN INVIGOR	INVIGORATE HAN	FS SIGN, INVIGOR
COMP.	570-2690	570-2698	570-2686	570-2700	570-2691	570-2697	570-2730	570-2731
ITEM	1	2	3	4	5	9	7	8



SERIES Fitness		COMPONENT VIEW
GROUP:	Frog Pond Park Fitness	02/08/2024
Fitness Stations	Wilsonville, OR 97070	<b>Buell Recreation</b>
DESIGNED FOR AGES:	Dunla	907-180072-1
13+	Burke. PLAY THAT MOVES YOU	Designer: Pa Der Vang
BCI BURKE COMP	NY LLC PO BOX 549 FOND DILLAC WI 54936-0549   920 921 9	



"G-'ð thgisH xsM [[B]9VO



2 rke PLAY THAT MOVES YOU

02/08/2024


**Buell Recreation** 907-180072-1

Designer: Pa Der Vang

BCI BURKE COMPANY, LLC | PO BOX 549 FOND DU LAC, WI 54936-0549 | 920.921.9220 | BCIBURKE.COM

13+

DESIGNED FOR AGES:











SERIES Fitness | Nucleus

GROUP: FIT-2672|Fitness Stations

DESIGNED FOR AGES: 13+

Frog Pond Park Fitness Wilsonville, OR 97070

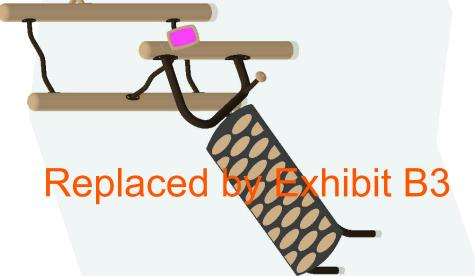


**ISOMETRIC VIEW** 

02/08/2024

Buell Recreation 907-180072-1

Designer: Pa Der Vang



SERIES Fitness | Nucleus

DESIGNED FOR AGES:

GROUP: FIT-2672

13+

Frog Pond Park Fitness

Wilsonville, OR 97070




**ISOMETRIC VIEW** 

02/08/2024

Buell Recreation 907-180072-1

Designer: Pa Der Vang



## SERIES Fitness

GROUP: Fitness Stations

DESIGNED FOR AGES: 13+

Frog Pond Park Fitness Wilsonville, OR 97070



**ISOMETRIC VIEW** 

02/08/2024

Buell Recreation 907-180072-1

Designer: Pa Der Vang



# Proposal 907-180072-1 | 2/8/2024 | 2024 Pricing

The play components identified in this proposal are IPEMA certified. The use and layout of these components conform to the requirements of ASTMF1487. To verify product certification, visit <u>www.ipema.org</u>.



The space requirements shown in this proposal are to ASTM standards. Requirements for other standards may be different.

INVIGORATE HAND CYCLE

FS SIGN, INVIGORATE HAND CYCLE

Component	No. Description	Qty	User Cap	Ext. User Cap	Weight Ex	t. Weight	
		FIT-2	672				
Fitness							
370-1597	STRETCH BEAMS	1	2	2	9	9	
370-1601	CORE STATION	1	1	1	126	126	
570-2657	SIGN, STRETCH BEAMS	1	0	0	9.5	9.5	
570-2659	SIGN, CORE STATION	1	0	0	9.5	9.5	
600-0104	NPPS SUPERVISION SAFETY KIT	1	0	0	3	3	
660-0103	MAINTENANCE KIT, STRUCTURE	1	0	0	7	7	
660-0104	INSTALLATION KIT, STRUCTURE	I	0	0	5	5	
	Replaced	FIT 2	67 <b>X</b>	nihit R	3		
	ropidood	Ny					
Nucleus							
		2	0	0	53	106	
072-0500-80	C 5" OD X 80" CAPPED POST	I	0	0	42	42	
	-	····	1				
	F	itness S	tations				
Fitness							
570-2686	INVIGORATE FITNESS ELLIPTICAL	1	1	1	297	297	
570-2690	INVIGORATE FITNESS CHEST PRESS	1	1	1	154	154	
570-2691	INVIGORATE FITNESS STRIDER	1	1	1	200	200	
570-2697	FS SIGN INVIGORATE STRIDER	1	0	0	24	24	
570-2698	FS SIGN INVIGORATE CHEST PRESS	1	0	0	24	24	
570-2700	FS SIGN INVIGORATE ELLIPTICAL	1	0	0	25	25	

## **Special Notes:**

570-2730

570-2731

Prices do not include freight, unloading, material storage, site excavation/preparation, removal of existing equipment, removal of excess soil from footing holes, site security, safety surfacing, installation, or sales tax (if applicable). Prices are based on standard colors per CURRENT YEAR BCI Burke Catalog. Custom colors, where available, would be an extra charge. **Pricing is valid for 30 days from the date of this proposal**.

1

1

2

0

98

25

2

0

98

25



Proposal 907-180072-1 | 2/8/2024 | 2024 Pricing

# COLOR SELECTION LIST | Default Color Option

GROUP 1 (FIT-2672)		
Acc:	Brown	
Post:	Tan	
Flat:	Tan	

# **GROUP 2 (Fitness Stations)**

Post: Tan Panel: Olive-Black-Olive Acc: Brown Flat: Tan

# Replaced by Exhibit B3

# COLORS THAT MOVE YOU



# BURKE GENERATIONS WARRANTY®

## The Longest and Strongest warranty in the industry

BCI Burke Company, LLC ("Burke") warrants that all standard products are warranted to be free from defects in materials and workmanship, under normal use and service, for a period of one (1) year from the date of shipment.

# We stand behind our products. In addition, the following products are warranted, under normal use and service from the date of shipment as follows:

- One Hundred (100) Year Limited Warranty on aluminum and steel upright posts (including Intensity<sup>®</sup>, Synergy<sup>™</sup>, Nucleus<sup>®</sup>, Voltage<sup>®</sup>, Little Buddies<sup>®</sup>, ELEVATE<sup>®</sup>, ACTIVATE<sup>®</sup>, INVIGORATE<sup>™</sup>) against structural failure due to corrosion, deterioration or workmanship.
- One Hundred (100) Year Limited Warranty on KoreKonnect® clamps against structural failure due to corrosion, deterioration or workmanship.
- One Hundred (100) Year Limited Warranty on Hardware (nuts, bolts, washers)
- One Hundred (100) Year Limited Warranty on bolt-through fastening and clamp systems (Synergy™, Intensity®, Nucleus®, Voltage®, Little Buddies®, ELEVATE®).
- Twenty-Five (25) Year Limited Warranty on spring assemblies and aluminum cast animals.
- Fifteen (15) Year Limited Warranty on structure platforms and decks, metal roofs, table tops, bench tops, railings and barriers against structural failure due to materials or workmanship.
- Fifteen (15) Year Limited Warranty on all plastic components including StoneBorders against structural failure due to materials or workmanship.
- Ten (10) Year Limited Warranty on ShadePlay Canopies fabric, threads, and cables against degradation, cracking or material breakdown resulting from ultra-violet exposure, natural deterioration or manufacturing defects. This warranty is limited to the design loads as stated in the specifications.
- Ten (10) Year Limited Warranty on NaturePlay<sup>®</sup> Boulders and GFRC products against structural failure due to natural deterioration or workmanship. Natural wear, which may occur with
  any concrete product with age, is excluded from this warranty
- Ten (10) Year Limited Warranty on Full Color Custom Signage against manufacturing defects that cause delamination or degradation of the sign. Full Color Custom Signs also carry a two (2) year warranty against premature fading of the print and graphics on the signs.
- Five (5) Year Limited Warranty on Intensity® and RopeVenture® cables and LEVEL X<sup>®</sup> flex bridge against premature wear due to natural deterioration or manufacturing defects. Determination of premature wear will be at the manufacturer's discretion.
- Five (5) Year Limited Warranty on moving parts, including swing components, against structural failure due to materials or workmanship.
- Five (5) Year Limited Warranty on PlayEnsemble® cables and mallets against defects in materials and workmanship.
- Three (3) Year Limited Warranty on electronic panel speakers, sound chips and circuit boards against electronic failure caused by manufacturing defects.

The warranty stated above is valid only if the equipment is erected in conformity with the layout plan and/or installation instructions furnished by BCI Burke Company, LLC using approved parts; have been maintained and inspected in accordance with BCI Burke Company, LLC instructions. Burke's liability and your exclusive remedy hereunder will be limited to repair or replacement of those parts found in Burke's reasonable judgment to be defective. Any claim made within the above stated warranty periods must be made promptly after discovery of the defect. A part is covered only for the original warranty period of the applicable part. Replacement parts carry the applicable warranty from the date of shipment of the replacement from Burke. After the expiration of the warranty period, you must pay for all parts, transportation and service charges.

Burke reserves the right to accept or receiveny claim in whole or in part. Burke will not accept the resume f any product without its price mitter opproval. Burke will assume transportation charges for shipment of the ethered product the infector result of the ethered product the infector of and with the swift on here swif

## THE FOREGOING WARRANTIES ARE EXCLUSIVE AND IN LIEU OF ANY OTHER WARRANTH, EXPRESS OR IMPLIED, INCLUDING BUT NOT LIMITED TO ANY IMPLIED WARRANTY OR MERCHANTABILITY OR FITNESS FOR A PARTICULAR PURPOSE. IF THE FOREGOING DISCLAIMER OF ADDITIONAL WARRANTIES IS NOT GIVEN FULL FORCE AND EFFECT, ANY RESULTING ADDITIONAL WARRANTY SHALL BE LIMITED IN DURATION TO THE EXPRESS WARRANTIES AND BE OTHERWISE SUBJECT TO AND LIMITED BY THE TERMS OF BURKE'S PRODUCT WARRANTY. SOME STATES DO NOT ALLOW THE EXCLUSION OF CERTAIN IMPLIED WARRANTIES, SO THE ABOVE LIMITATION MAY NOT APPLY TO YOU.

Warranty Exclusions: The above stated warranties do not cover: "cosmetic" defects, such as scratches, dents, marring, or fading; damage due to incorrect installation, vandalism, misuse, accident, wear and tear from normal use, exposure to extreme weather; immersion in salt or chlorine water, unauthorized repair or modification, abnormal use, lack of maintenance, or other cause not within Burke's control; and

Limitation of Remedies: Burke is not liable for consequential or incidental damages, including but not limited to labor costs or lost profits resulting from the use of or inability to use the products or from the products being incorporated in or becoming a component of any other product. If, after a reasonable number of repeated efforts, Burke is unable to repair or replace a defective or nonconforming product, Burke shall have the option to accept return of the product, or part thereof, if such does not substantially impair its value, and return the purchase price as the buyer's entire and exclusive remedy. Without limiting the generality of the foregoing, Burke will not be responsible for labor costs involved in the removal of products or the installation of replacement products. Some states do not allow the exclusion of incidental damages, so the above exclusion may not apply to you.

The environment near a saltwater coast can be extremely corrosive. Some corrosion and/or deterioration is considered "normal wear" in this environment. Product installed within 500 yards of a saltwater shoreline will only be covered for half the period of the standard product warranty, up to a maximum of five years, for defects caused by corrosion. Products installed in direct contact with saltwater or that are subjected to salt spray are not covered by the standard warranty for any defects caused by corrosion.

Contact your local Burke Representative for warranty information regarding Burke Turf® and Burke Tile products.

## Terms of Sale

Pricing: Prices published in this catalog are in USD, are approximate and do not include shipping & handling, surfacing, installation nor applicable taxes. All prices are subject to change without notice. Contact your Burke representative for current pricing. Payments are to be made in USD.

Weights: Weights are approximate and may vary with actual orders.

Installation: All equipment is shipped unassembled. For a list of factory-certified installers in your area, please contact your Burke representative.

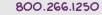
Specifications: Product specifications in this catalog were correct at the time of publication. However, product improvements are ongoing at Burke, and we reserve the right to change or discontinue specifications without notice.

Loss or Damage in Transit: A signed bill of lading is our receipt from a carrier that our shipment to you was complete and in good condition upon arrival. Before you sign, please check the Bill of Lading carefully when the shipment arrives to make sure nothing is missing and there are no damages. Once the shipment leaves our plant, we are no longer responsible for any damage, loss or shortage.

## For more information regarding the warranty, call Customer Service at 920-921-9220 or 1-800-356-2070.

01/2021





### Frog Pond Park



27227 SW Stafford Road | Wilsonville, OR 97070



**Buell Recreation** 

7327 Barnes Road #601 | Portland, OR 97725 | 503-922-1650

OUR MISSION IS TO BRING PLAY THAT MOVES YOU® TO COMMUNITIES AROUND THE WORLD

Proposal 907-175986-6 | 2/15/2024



### **DESIGN SUMMARY**

Buell Recreation is very pleased to present this Proposal for consideration for the Frog Pond Park located in Wilsonville. BCI Burke Company, LLC has been providing recreational playground equipment for over 100 years and has developed the right mix of world-class capabilities to meet the initial and continuing needs of City of Wilsonville. We believe our proposal will meet or exceed your project's requirements and will deliver the greatest value to you.

The following is a summary of some of the key elements of our Proposal:

- Project Name: Frog Pond Park
- Project Number: 907-175986-6
- User Capacity: 66
- Age Groups: 2 to 5
- Dimensions: 56' 8"x81' 3"
- Designer Name: Pa Der Vang

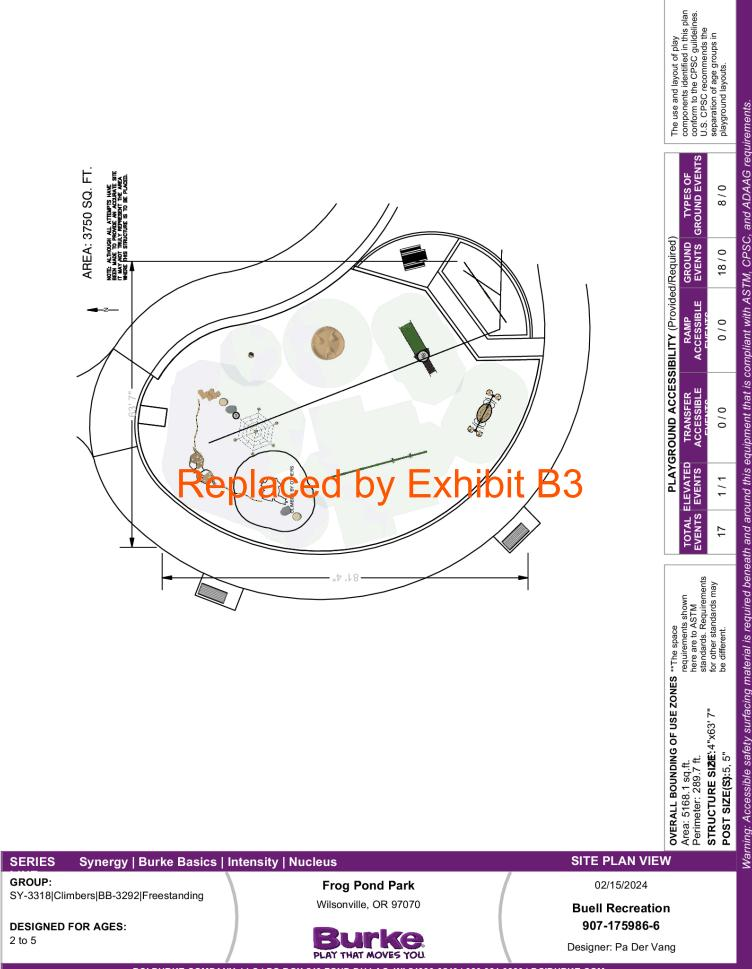
Buell Recreation has developed a custom playground configuration based on the requirements as they have been presented for the Frog Pond Park playground project. Our custom design will provide a safe and affordable playground environment that is aesthetically pleasing, full of fun for all sets are ended on the Guely safe is 200 so of the requirements. In addition, proposal # 907-175986-6 has been designed with a focus on safety, and is fully compliant with ASTM F1487 and CPSC playground safety standards.

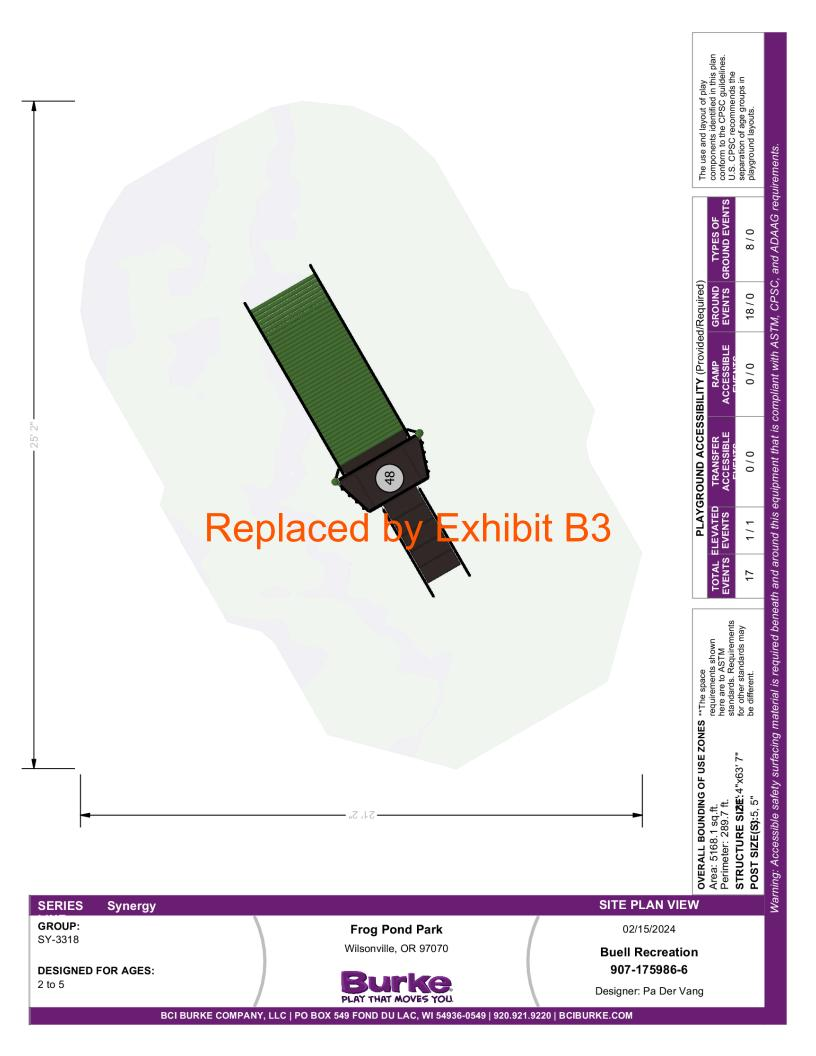
We invite you to review this proposal for the Frog Pond Park playground project and to contact us with any questions that you may have.

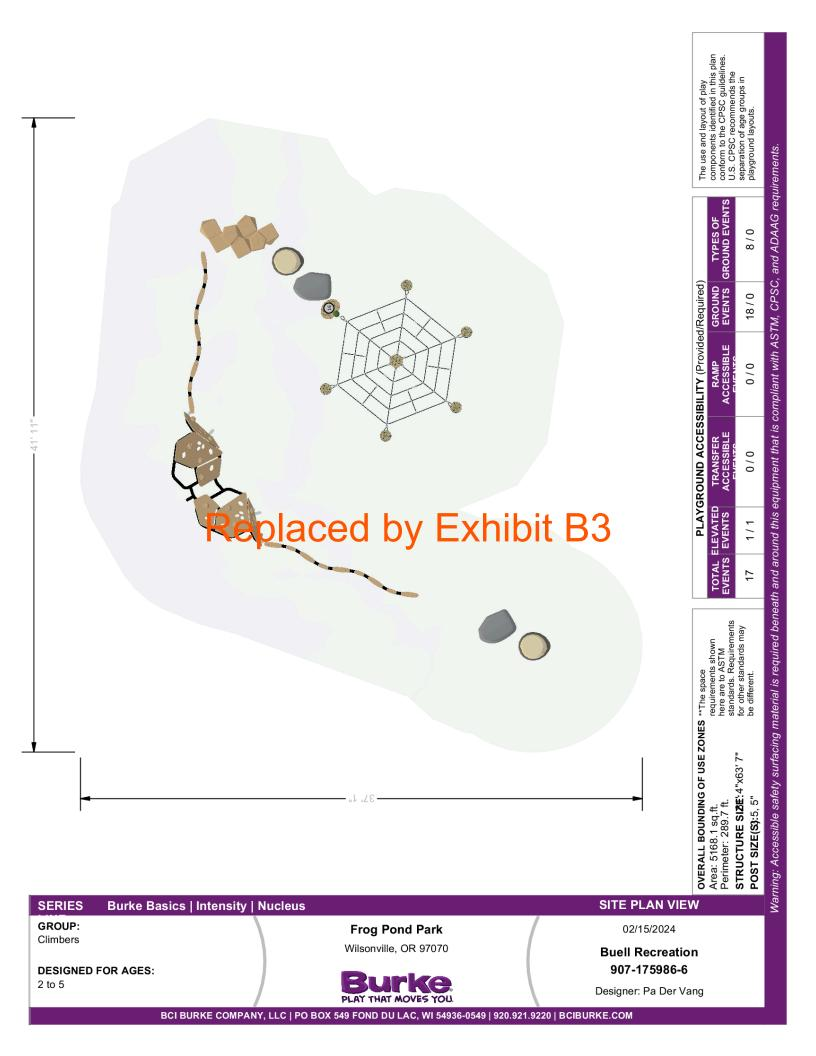
Thank you in advance for giving us the opportunity to make this project a success.

OUR MISSION IS TO BRING PLAY THAT MOVES YOU TO COMMUNITIES AROUND THE WORLD

Proposal 907-175986-6 | 2/15/2024



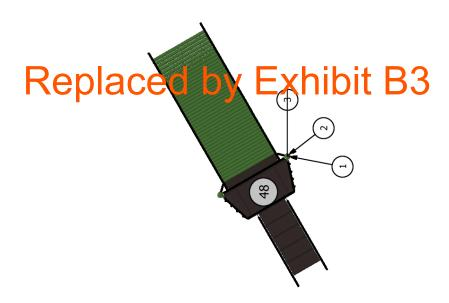









ITEM	ITEM COMP.	DESCRIPTION
1	230-0216	230-0216 SLIDE PLATFORM & STAIR 48"
2	490-0140	490-0140 ROLLER SLIDE 48"-56"
3	490-0138	490-0138 DOUBLE SLIDE SIT DOWN BAR



SERIES Synergy		COMPONENT VIEW				
GROUP:	Frog Pond Park	02/15/2024				
SY-3318	Wilsonville, OR 97070	<b>Buell Recreation</b>				
DESIGNED FOR AGES:		907-175986-6				
2 to 5	Burke. PLAY THAT MOVES YOU	Designer: Pa Der Vang				
BCI BURKE COMPANY, LLC   PO BOX 549 FOND DU LAC, WI 54936-0549   920.921.9220   BCIBURKE.COM						

COMP. DESCRIPTION	370-1604 BALANCE CHALLENGE	560-0553 NATURE PLAY STUMP - SMALL	560-2709 EKO BUNDLE	560-2614 NATURE PLAY ROCK, SMALL	560-0062 FORMIS FREE 2-12	370-0814 WOBBLY WEB NET	670-0413 WOBBLY WEB POST, SHORT	670-0412 WOBBLY WEB POST, MED	670-0411 WOBBLY WEB POST, TALL	370-1608 OVISTEP LAUNCH PAD
COMP.	370-160	560-055	560-270	560-261	560-006	370-081	670-041	670-041	670-041	370-160
ITEM	1	2	з	4	5	9	7	8	6	10



SERIES Burke Basics   Intensity	Nucleus	COMPONENT VIEW			
GROUP: Climbers	Frog Pond Park	02/15/2024			
Childers	Wilsonville, OR 97070	Buell Recreation			
DESIGNED FOR AGES:	Dunko	907-175986-6			
2 to 5	Burke. PLAY THAT MOVES YOU	Designer: Pa Der Vang			
BCI BURKE COMPANY, LLC   PO BOX 549 FOND DU LAC, WI 54936-0549   920.921.9220   BCIBURKE.COM					

ITEM 1 2 3		COMP. DESCRIPTION 560-1703 STEMPLAY SHORT ACTIVITY FRAME 560-2688 STEMPLAY CLASSIC GAMES 560-2689 STEMPLAY GRAVITY
---------------------	--	---

# Replaced by Exhibit B3

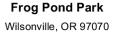
 $\sim$ 

 $\sim$ 

### SERIES Burke Basics

GROUP: BB-3292

DESIGNED FOR AGES: 2 to 5





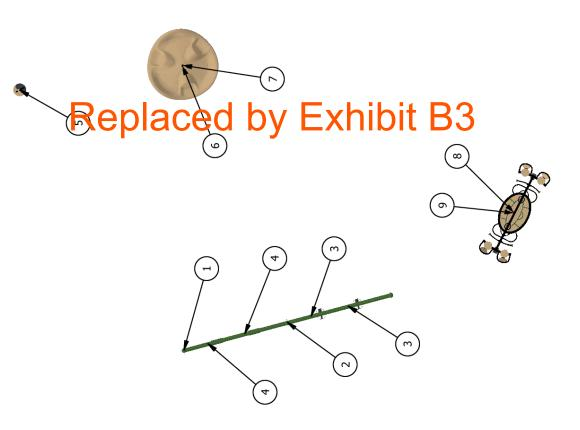
**COMPONENT VIEW** 

02/15/2024


Buell Recreation 907-175986-6

Designer: Pa Der Vang

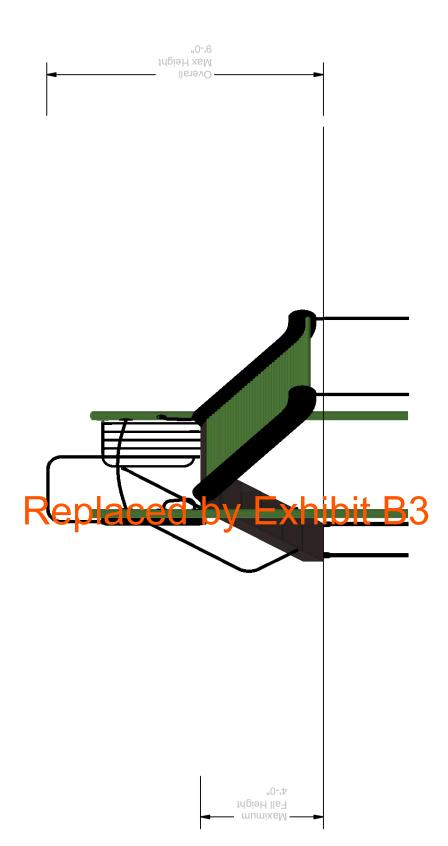
DESCRIPTION	550-0201 SINGLE POST SWING ASSEMBLY 5" OD	550-0202 SINGLE POST SWING ADD-ON 5" OD	550-0099 TOT SEAT, 7' & 8' SINGLE, STD CHAIN	550-0111 BELT SEAT, 8' SINGLE, STD CHAIN	560-0457 SWIFT TWIST SPINNER	560-2579 VOLTA INCLUSIVE SPINNER	560-2765 VOLTA SPINNER FOOTER	570-2745 ORB ROCKER	570-2727 ORB ROCKER FOOTER
COMP.	550-0201	550-0202	550-0099	550-0111	560-0457	560-2579	560-2765	570-2745	570-2727
ITEM	1	2	3	4	5	9	7	8	6







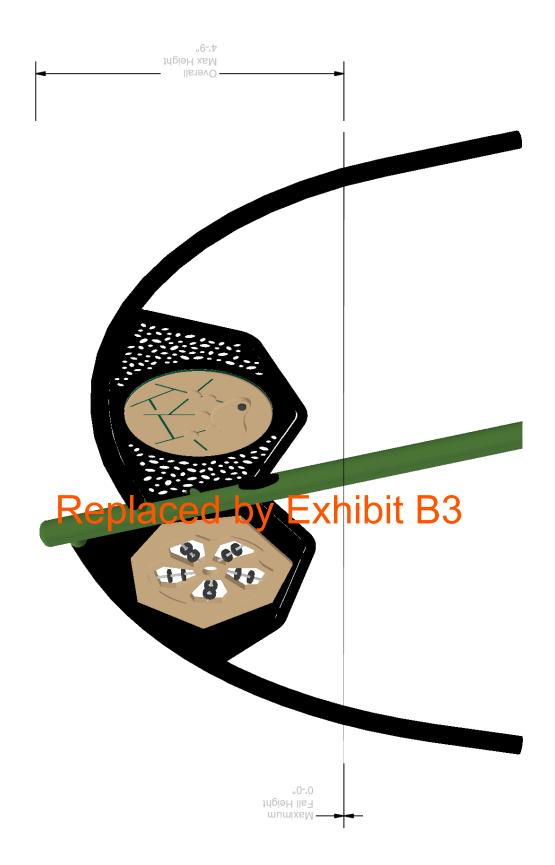
SERIES Synergy   Burke Basics	ELEVATION VIEW	
GROUP: SY-3318 Climbers BB-3292 Freestanding	Frog Pond Park	02/15/2024
31-33 rojolimbersjob-3292 preestanding	Wilsonville, OR 97070	<b>Buell Recreation</b>
DESIGNED FOR AGES:		907-175986-6
2 to 5	Burke. PLAY THAT MOVES YOU	Designer: Pa Der Vang
















#### SERIES Burke Basics

GROUP: Freestanding

DESIGNED FOR AGES: 2 to 5



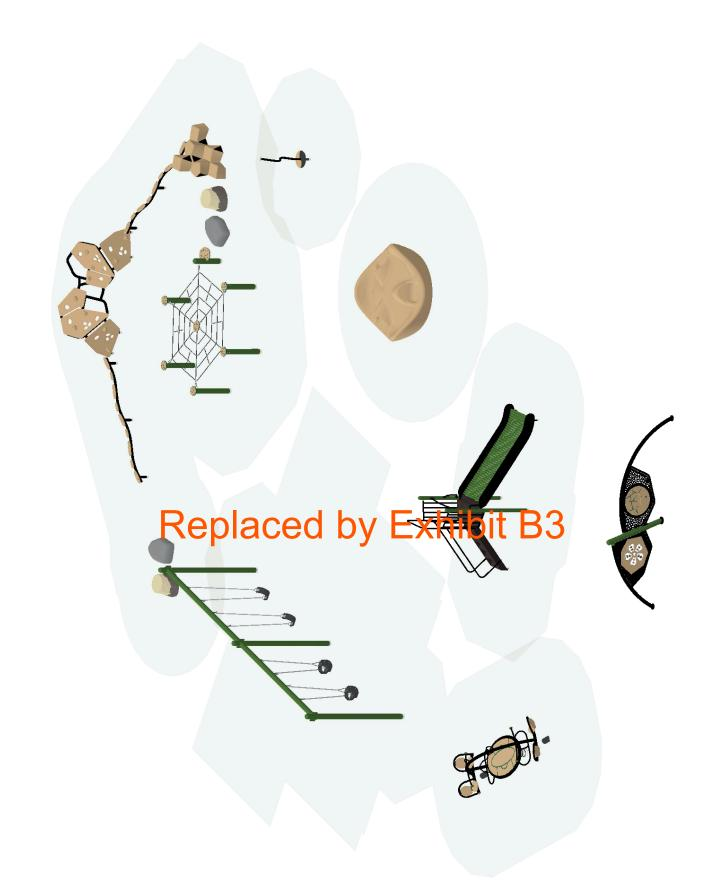


**ELEVATION VIEW** 

02/15/2024

Buell Recreation 907-175986-6

Designer: Pa Der Vang



SERIES Synergy   Burke Basics   I	ISOMETRIC VIEW	
GROUP: SY-3318 Climbers BB-3292 Freestanding	Frog Pond Park	02/15/2024
	Wilsonville, OR 97070	<b>Buell Recreation</b>

DESIGNED FOR AGES: 2 to 5



907-175986-6

Designer: Pa Der Vang



### SERIES Synergy

GROUP: SY-3318 Frog Pond Park

Wilsonville, OR 97070



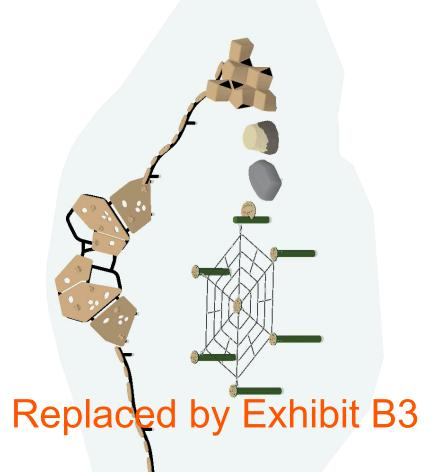
**ISOMETRIC VIEW** 

02/15/2024

Buell Recreation 907-175986-6

Designer: Pa Der Vang

DESIGNED FOR AGES: 2 to 5



#### SERIES Burke Basics | Intensity | Nucleus

GROUP: Climbers S

02/15/2024

**DESIGNED FOR AGES:** 2 to 5

Frog Pond Park Wilsonville, OR 97070



Buell Recreation 907-175986-6 Designer: Pa Der Vang


**ISOMETRIC VIEW** 



#### SERIES Burke Basics

GROUP: BB-3292

DESIGNED FOR AGES: 2 to 5



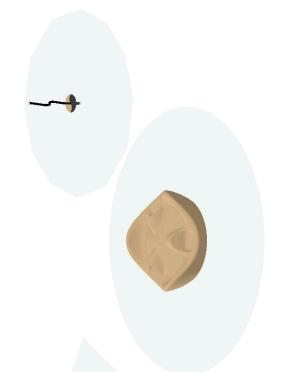


**ISOMETRIC VIEW** 


02/15/2024

Buell Recreation 907-175986-6

Designer: Pa Der Vang



# **Replaced by Exhibit B3**



SERIES Burke Basics

GROUP: Freestanding

DESIGNED FOR AGES: 2 to 5





**ISOMETRIC VIEW** 

02/15/2024

Buell Recreation 907-175986-6

Designer: Pa Der Vang



### BUPKE. PLAY THAT MOVES YOU. BCIBLIRKE.COM • 800.266.1250

### Proposal 907-175986-6 | 2/15/2024 | 2024 Pricing

The play components identified in this proposal are IPEMA certified. The use and layout of these components conform to the requirements of ASTMF1487. To verify product certification, visit <u>www.ipema.org</u>.



The space requirements shown in this proposal are to ASTM standards. Requirements for other standards may be different.

Component No. Description	Qty	User Cap	Ext. User Cap	Weight	Ext. Weight	
	SY-33	318				
Synergy						
072-0300-123C 3 1/2" OD X 123" CAPPED POST	2	0	0	45	90	
230-0216 SLIDE PLATFORM & STAIR 48"	1	6	6	221	221	
490-0138 DOUBLE SLIDE SIT DOWN BAR	1	0	0	6	6	
490-0140 ROLLER SLIDE 48"-56"	1	4	4	704	704	
600-0104 NPPS SUPERVISION SAFETY KIT	1	0	0	3	3	
660-0103 MAINTENANCE KIT, STRUCTURE	1	0	0	7	7	
660-0104 INSTALLATION KIT, STRUCTURE	1	0	0	5	5	

# Replaced by Exhibit B3

BB-3292

Burke Basics						
560-1703	STEMPLAY SHORT ACTIVITY FRAME	1	0	0	176	176
560-2688	STEMPLAY CLASSIC GAMES	1	2	2	70	70
560-2689	STEMPLAY GRAVITY	1	2	2	63	63
660-0101	INSTALL KIT, BURKE BASICS - P	1	0	0	2	2

### Freestanding

Burke Basics						
550-0099	tot seat, 7' & 8' single, std	2	1	2	12	24
550-0111	BELT SEAT, 8' SINGLE, STD CHAIN	2	1	2	10	20
550-0201	SINGLE POST SWING ASSEMBLY 5" OD	1	0	0	220	220
550-0202	SINGLE POST SWING ADD-ON 5" OD	1	0	0	145	145
560-0457	SWIFT TWIST SPINNER	1	1	1	52	52
560-2579	VOLTA INCLUSIVE SPINNER	1	9	9	475	475
560-2765	VOLTA SPINNER FOOTER	1	0	0	69	69
570-2727	ORB ROCKER FOOTER	1	0	0	93	93
570-2745	ORB ROCKER	1	8	8	540.9	540.9
660-0101	INSTALL KIT, BURKE BASICS - P	1	0	0	2	2

#### Climbers

Burke Basics 370-1604 560-0062 560-0553 560-2614 560-2709	BALANCE CHALLENGE FORMIS FREE 2-12 NATURE PLAY STUMP - SMALL NATURE PLAY ROCK, SMALL EKO BUNDLE	2 1 2 1	2 5 1 1 6	4 5 2 2 6	76 313 66 95 148	152 313 132 190 148
		Climbo	ers			
Intensity 370-0814 370-1608 670-0411 670-0412 670-0413	WOBBLY WEB NET OVISTEP LAUNCH PAD WOBBLY WEB POST, TALL WOBBLY WEB POST, MED WOBBLY WEB POST, SHORT	1 1 2 2 1	10 1 0 0	10 1 0 0	36 10 59 55 50	36 10 118 110 50
		Climbe	ers			
<b>Nucleus</b> 072-0500-60C	5" OD X 60" CAPPED POST	1	0	0	32	32

## Replaced by Exhibit B3

#### Special Notes: Prices do not include freight, unloading, material storage, site excavation/preparation, removal of existing equipment, removal of excess soil from footing holes, site security, safety surfacing, installation, or sales tax (if applicable). Prices are based on standard colors per CURRENT YEAR BCI Burke Catalog. Custom colors, where available, would be an extra charge. Pricing is valid for 30 days from the date of this proposal.





Proposal 907-175986-6 | 2/15/2024 | 2024 Pricing

### COLOR SELECTION LIST | Default Color Option

### GROUP 1 (SY-3318)

- Acc: Black Post: Olive
- Deck: Brown

#### **GROUP 2 (Climbers)**

Flat: Tan Acc: Black Plastic: Tan Panel: Tan-Green-Tan Post: Olive

#### **GROUP 3 (Freestanding)**

- Post: Olive
- Flat: Tan
- Acc: Black
- Plastic: 1 Panel: 1

Tan-Steplaced by Exhibit B3

### GROUP 4 (BB-3292)

Post: Olive Acc: Black Flat: Tan Panel: Tan-Green-Tan

## COLORS THAT MOVE YOU



## BURKE GENERATIONS WARRANTY®

#### The Longest and Strongest warranty in the industry

BCI Burke Company, LLC ("Burke") warrants that all standard products are warranted to be free from defects in materials and workmanship, under normal use and service, for a period of one (1) year from the date of shipment.

## We stand behind our products. In addition, the following products are warranted, under normal use and service from the date of shipment as follows:

- One Hundred (100) Year Limited Warranty on aluminum and steel upright posts (including Intensity<sup>®</sup>, Synergy<sup>™</sup>, Nucleus<sup>®</sup>, Voltage<sup>®</sup>, Little Buddies<sup>®</sup>, ELEVATE<sup>®</sup>, ACTIVATE<sup>®</sup>, INVIGORATE<sup>™</sup>) against structural failure due to corrosion, deterioration or workmanship.
- One Hundred (100) Year Limited Warranty on KoreKonnect® clamps against structural failure due to corrosion, deterioration or workmanship.
- One Hundred (100) Year Limited Warranty on Hardware (nuts, bolts, washers)
- One Hundred (100) Year Limited Warranty on bolt-through fastening and clamp systems (Synergy™, Intensity®, Nucleus®, Voltage®, Little Buddies®, ELEVATE®).
- Twenty-Five (25) Year Limited Warranty on spring assemblies and aluminum cast animals.
- Fifteen (15) Year Limited Warranty on structure platforms and decks, metal roofs, table tops, bench tops, railings and barriers against structural failure due to materials or workmanship.
- Fifteen (15) Year Limited Warranty on all plastic components including StoneBorders against structural failure due to materials or workmanship.
- Ten (10) Year Limited Warranty on ShadePlay Canopies fabric, threads, and cables against degradation, cracking or material breakdown resulting from ultra-violet exposure, natural deterioration or manufacturing defects. This warranty is limited to the design loads as stated in the specifications.
- Ten (10) Year Limited Warranty on NaturePlay<sup>®</sup> Boulders and GFRC products against structural failure due to natural deterioration or workmanship. Natural wear, which may occur with
  any concrete product with age, is excluded from this warranty
- Ten (10) Year Limited Warranty on Full Color Custom Signage against manufacturing defects that cause delamination or degradation of the sign. Full Color Custom Signs also carry a two (2) year warranty against premature fading of the print and graphics on the signs.
- Five (5) Year Limited Warranty on Intensity® and RopeVenture® cables and LEVEL X<sup>®</sup> flex bridge against premature wear due to natural deterioration or manufacturing defects. Determination of premature wear will be at the manufacturer's discretion.
- Five (5) Year Limited Warranty on moving parts, including swing components, against structural failure due to materials or workmanship.
- Five (5) Year Limited Warranty on PlayEnsemble® cables and mallets against defects in materials and workmanship.
- Three (3) Year Limited Warranty on electronic panel speakers, sound chips and circuit boards against electronic failure caused by manufacturing defects.

The warranty stated above is valid only if the equipment is erected in conformity with the layout plan and/or installation instructions furnished by BCI Burke Company, LLC using approved parts; have been maintained and inspected in accordance with BCI Burke Company, LLC instructions. Burke's liability and your exclusive remedy hereunder will be limited to repair or replacement of those parts found in Burke's reasonable judgment to be defective. Any claim made within the above stated warranty periods must be made promptly after discovery of the defect. A part is covered only for the original warranty period of the applicable part. Replacement parts carry the applicable warranty from the date of shipment of the replacement from Burke. After the expiration of the warranty period, you must pay for all parts, transportation and service charges.

Burke reserves the right to accept or receiveny claim in whole or in part. Burke will not accept the resume f any product without its price mitter opproval. Burke will assume transportation charges for shipment of the ethered product the infector result of the ethered product the infector of and with the swift on here swif

#### THE FOREGOING WARRANTIES ARE EXCLUSIVE AND IN LIEU OF ANY OTHER WARRANTH, EXPRESS OR IMPLIED, INCLUDING BUT NOT LIMITED TO ANY IMPLIED WARRANTY OR MERCHANTABILITY OR FITNESS FOR A PARTICULAR PURPOSE. IF THE FOREGOING DISCLAIMER OF ADDITIONAL WARRANTIES IS NOT GIVEN FULL FORCE AND EFFECT, ANY RESULTING ADDITIONAL WARRANTY SHALL BE LIMITED IN DURATION TO THE EXPRESS WARRANTIES AND BE OTHERWISE SUBJECT TO AND LIMITED BY THE TERMS OF BURKE'S PRODUCT WARRANTY. SOME STATES DO NOT ALLOW THE EXCLUSION OF CERTAIN IMPLIED WARRANTIES, SO THE ABOVE LIMITATION MAY NOT APPLY TO YOU.

Warranty Exclusions: The above stated warranties do not cover: "cosmetic" defects, such as scratches, dents, marring, or fading; damage due to incorrect installation, vandalism, misuse, accident, wear and tear from normal use, exposure to extreme weather; immersion in salt or chlorine water, unauthorized repair or modification, abnormal use, lack of maintenance, or other cause not within Burke's control; and

Limitation of Remedies: Burke is not liable for consequential or incidental damages, including but not limited to labor costs or lost profits resulting from the use of or inability to use the products or from the products being incorporated in or becoming a component of any other product. If, after a reasonable number of repeated efforts, Burke is unable to repair or replace a defective or nonconforming product, Burke shall have the option to accept return of the product, or part thereof, if such does not substantially impair its value, and return the purchase price as the buyer's entire and exclusive remedy. Without limiting the generality of the foregoing, Burke will not be responsible for labor costs involved in the removal of products or the installation of replacement products. Some states do not allow the exclusion of incidental damages, so the above exclusion may not apply to you.

The environment near a saltwater coast can be extremely corrosive. Some corrosion and/or deterioration is considered "normal wear" in this environment. Product installed within 500 yards of a saltwater shoreline will only be covered for half the period of the standard product warranty, up to a maximum of five years, for defects caused by corrosion. Products installed in direct contact with saltwater or that are subjected to salt spray are not covered by the standard warranty for any defects caused by corrosion.

Contact your local Burke Representative for warranty information regarding Burke Turf® and Burke Tile products.

#### Terms of Sale

Pricing: Prices published in this catalog are in USD, are approximate and do not include shipping & handling, surfacing, installation nor applicable taxes. All prices are subject to change without notice. Contact your Burke representative for current pricing. Payments are to be made in USD.

Weights: Weights are approximate and may vary with actual orders.

Installation: All equipment is shipped unassembled. For a list of factory-certified installers in your area, please contact your Burke representative.

Specifications: Product specifications in this catalog were correct at the time of publication. However, product improvements are ongoing at Burke, and we reserve the right to change or discontinue specifications without notice.

Loss or Damage in Transit: A signed bill of lading is our receipt from a carrier that our shipment to you was complete and in good condition upon arrival. Before you sign, please check the Bill of Lading carefully when the shipment arrives to make sure nothing is missing and there are no damages. Once the shipment leaves our plant, we are no longer responsible for any damage, loss or shortage.

#### For more information regarding the warranty, call Customer Service at 920-921-9220 or 1-800-356-2070.

01/2021



